GoldRoyalty///

Operating and Financial Results Investor Webcast

August 11, 2023



goldroyalty.com / NYSE: GROY

Disclaimer

Forward-Looking Information

The information contained herein includes "forward-looking information" and "forward-looking statements" within the meaning of applicable Canadian and U.S. securities laws (collectively, "forward-looking statements"). Forward-looking statements include, but are not limited to, statements with respect to the activities, events or developments that Gold Royalty Corp. ("GRC" or the "Company") expects or anticipates will or may occur in the future, including those regarding estimated future Total Revenues and Option Proceeds, expected future cash flows from the Company's royalties and similar interests; the completion of the Company's previously announced acquisition of a royalty on the Cozamin project; expectations regarding the development of the projects underlying the Company's royalty interests and future production and operations thereon; expectations regarding the Company's growth and statements regarding the Company's plans and strategies. Such statements can be generally identified by the use of terms such as "may", "will", "expect", "intend", "believe", "plans", "anticipate" or similar terms. Forward-looking information and statements are based on the then current expectations, beliefs, assumptions, estimates and forecasts about GRC's business and the industry and markets in which it operates. Forward-looking information and statements are made based upon numerous assumptions and although the assumptions made by the Company in providing forward-looking information and statements are considered reasonable by management at the time, there can be no assurance that such assumptions will prove to be accurate. Forward-looking information and statements also involve known and unknown risks and uncertainties and other factors, which may cause actual results, performances and achievements of GRC to differ materially from any projections of results, performances and achievements, including, without limitation, any inability of the operators of the properties underlying the Company's royalty interests to execute proposed plans for such properties or to achieve planned development and production estimates and goals, any failure of the parties to the Cozamin transaction to satisfy the conditions thereto: risks related to the operators of the projects in which the Company holds interests, including the successful continuation of operations at such projects by those operators, risks related to exploration, development, permitting, infrastructure, operating or technical difficulties on any such projects, the influence of macroeconomic developments and the ability, the Company to carry out its growth plans and other factors set forth in the Company's Annual Report on Form 20-F for the year ended September 30, 2022 and its other publicly filed documents under its profiles at www.sedarplus.ca and www.sec.gov.

Although the Company has attempted to identify important factors that could cause actual results to differ materially from those contained in the forward-looking information and statements, there may be other factors that cause results not to be as anticipated, estimated or intended. There can be no assurance that forward-looking information and statements will prove to be accurate, as actual results and future events could differ materially from those anticipated, estimated or intended. Accordingly, readers should not place undue reliance on forward-looking information and statements. The Company undertakes no obligation to update or reissue forward-looking information as a result of new information or events except as required by applicable securities laws.

Technical Information

Alastair Still, P.Geo., the Director of Technical Services of the Company, is a qualified person as such term is defined under National Instrument 43-101 – Standards of Disclosure for Mineral Projects ("NI 43-101") and subpart 1300 of Regulation S-K ("SK1300") and has reviewed and approved the scientific and technical information contained herein regarding the Company's royalty and other interests.

Disclosure relating to properties in which GRC holds royalty or other interests is based on information publicly disclosed by the owners or operators of such properties. The Company generally has limited or no access to the properties underlying its interests and is largely dependent on the disclosure of the operators of its interests and other publicly available information. The Company generally has limited or no ability to verify such information. Although the Company does not have any knowledge that such information may not be accurate, there can be no assurance that such third-party information is complete or accurate. In addition, certain information publicly reported by operators may relate to a larger property than the area covered by the Company's interest, which often may only apply to a portion of the overall project area or applicable mineral resources or reserves. It cannot be assumed that all or any part of a measured, indicated or inferred resource will ever be upgraded to a higher category. "Inferred mineral resources" have a greater amount of uncertainty as to their existence and their economic and legal feasibility. Therefore, readers are cautioned not to assume that all or any part of the "inferred mineral resources" exist.

Unless otherwise indicated, the technical and scientific disclosure contained or referenced in this presentation, including any references to mineral resources or mineral reserves, was prepared by the project operators in accordance with NI 43-101, which differs significantly from the requirements of SK1300 applicable to domestic issuers. Under SK1300, the U.S. Securities and Exchange Commission ("SEC") recognizes estimates of "measured mineral resources", "indicated mineral resources" and "inferred mineral resources". In addition, the SEC has amended its definitions of "proven mineral reserves" and "probable mineral reserves" to be substantially similar to the corresponding Canadian Institute of Mining, Metallurgy and Petroleum ("CIM") – CIM Definition Standards on Mineral Resources and Mineral Reserves (the "CIM Definition Standards"), adopted by the CIM Council, as amended. U.S. readers are cautioned that while terms are substantially similar to CIM Definition Standards, there are differences in the definitions and standards under SK1300 and the CIM Definition Standards. Accordingly, the scientific and technical information contained or referenced in this presentation may not be comparable to similar information made public by U.S. companies subject to the reporting and disclosure requirements of the SEC.

Gold Royalty Corp.

Investment Highlights



A Better Way to Invest in Gold

- Precious metals focused
- Insulated from operating and capital cost inflation
- Diversified asset exposure
- Free exposure to exploration investment



Quality Portfolio with Tier 1 Royalties in North America

- Diverse portfolio of over 200 royalties anchored in the best mining jurisdictions in the world
- Cornerstone royalties on tier 1, long life assets operated by premier mining companies in the industry
- Multiple assets entering or ramping up production in the near term
- Significant exploration investment across the portfolio



Experienced Management Team & Board

- Over 400 years of collective experience
- Operating background gives a clear-eyed view of the underlying risks in our investments
- Breadth of experience across finance, operations, engineering, geology, and capital markets

goldroyalty.com / NYSE: GROY GoldRoyalty...

Gold Royalty Companies Protect Investors from Inflation

Royalty companies are insulated from cost inflation

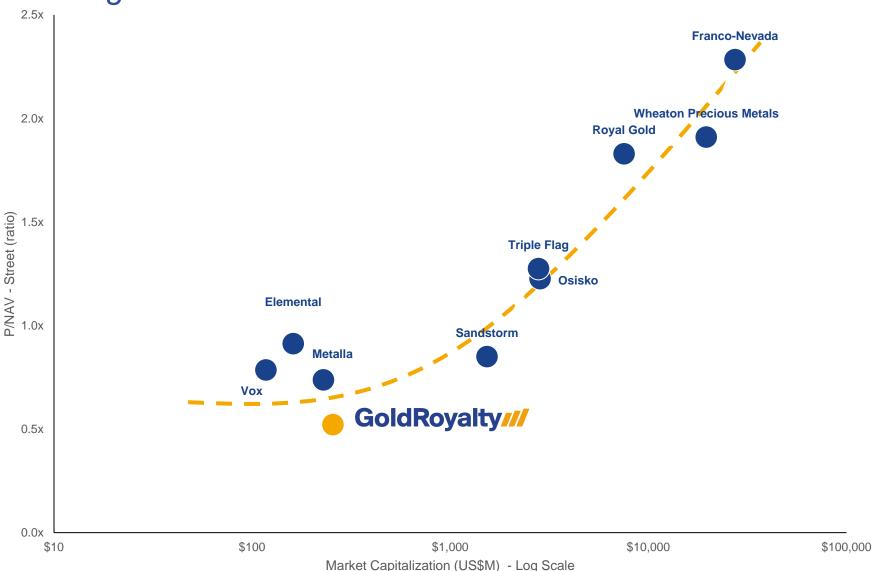
Rising inflation causes real rates to decline, driving up the price of gold and proceeds from royalties



Gold Royalty has Significant Potential Growth

Trading at a Discount to Peers on a P/NAV Basis

goldroyalty.com







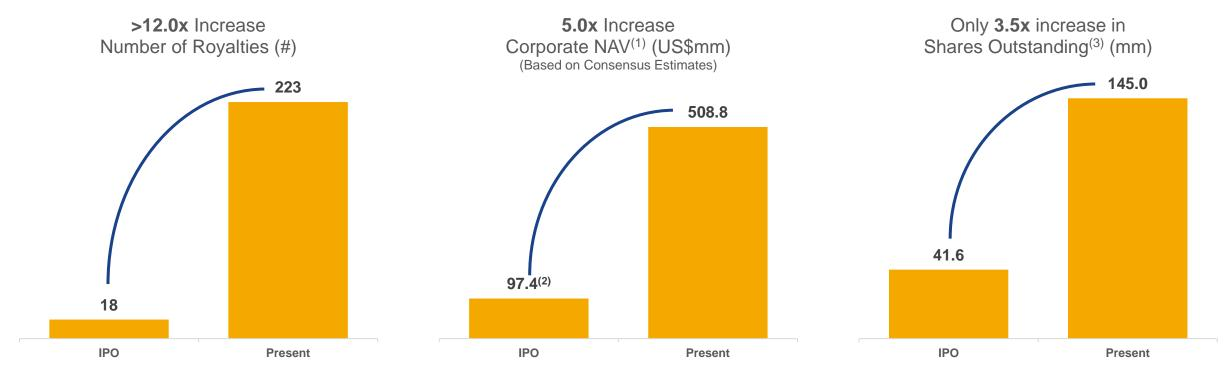
~0.50x **Consensus P/NAV** Compared to Sector Average closer to 1.0x NAV

Gold Royalty Value Proposition

goldroyalty.com

Creating Value through a Track Record of Accretive Acquisitions

Gold Royalty has increased Net Asset Value per share by over 50% since the its IPO in March 2021. Current share price of GROY is less than 0.50x NAV⁽¹⁾.



¹⁾ Based on analyst consensus estimates of NAV as of June 30, 2023 as published by S&P Capital IQ. Provided for informational purposes only and not intended as a valuation of the company's assets.

As per the Company's outstanding shares at the closing of the IPO and the most recently published financial statements, respectively.

²⁾ Based on most recently disclosed analyst consensus estimates of net asset value for assets held at the time of the IPO adjusted for cash balances and other corporate adjustments

Quarterly Operating and Financial Results

Highlights and Outlook

Enhancing the Portfolio with Decreasing Operating Costs

P

2023 Total Revenue and Land Agreement Proceeds⁽¹⁾ of \$5.5 - 6.5M

Full year guidance maintained despite lower revenue in the second quarter due to resequencing of production at the Barnat pit at Canadian Malartic, which is expected to be substantially recovered in the second half of the year.



Decreased Cash
Operating Expenses⁽²⁾ of
30%

Cash operating costs continued to decrease in the second quarter, which contributed to an unchanged adjusted net loss per share of \$0.02 as compared to the second quarter 2022, on track to meet expectations for recurring cash operating costs for the year.



Enhanced Value of Growth Portfolio⁽²⁾

The Company's operators, including Agnico Eagle, IAMGOLD, Barrick, Wallbridge and i-80 Gold, announced material positive developments on their respective projects, which further derisked and enhanced the value of Gold Royalty's world class growth portfolio.



Cozamin Royalty
Acquisition

On July 31, 2023, the Company announced the acquisition of a cash flowing 1% NSR royalty on portions of the producing Cozamin copper-silver mine in Mexico, operated by Capstone Copper Corp. the transaction is subject to customary conditions.



2 New Royalties Created Through Royalty Generator Model⁽²⁾

2) Refer to Financial Statements for the period ending June 30, 2023.

The Company generated two new royalties through its proprietary royalty generator model and has now created 37 new royalties since 2021.

¹⁾ Total Revenue and Land Agreement Proceeds is not a standardized financial measure under IFRS and might not be comparable to similar financial measures disclosed by other issuers. See "Non-IFRS Measures" in the Company's Management's Discussion and Analysis for the three and six months ended June 30, 2023 for further information regarding such measure and a reconciliation to the most comparable IFRS measure, which information is incorporated by reference herein.



Gold Royalty at a Glance

Key Shareholders and Increased Research Coverage

Capital Markets Overview⁽¹⁾

goldroyalty.com / NYSE: GROY

Share Structure ⁽²⁾	
Issued & Outstanding	145.0 M
Warrants	10.9 M
Options & RSUs	8.5 M
Fully Diluted	164.5 M

Market Data ⁽¹⁾	
Share Price	\$1.70/sh
Avg Daily Trading Value (3-month Avg.)	\$0.9 M
Market Cap.	\$246.5 M
Fully Diluted Market Cap.	\$279.7 M
Cash & Marketable Securities ⁽²⁾	\$5.8M
Credit Facility (\$10M drawn) ⁽³⁾	\$35.0 M

Significant Shareholders(1)

GoldMining Inc. (15%) Nevada Gold Mines (7%)

GDXJ VanEck ETF (4%) Board & Management (4%)

Commodity Capital (1%) BMO Asset Management (2%)

CDPQ (1%)

Analyst Coverage



Colin Healey



Rene Cartier



Jacques Wortman



Brian MacArthur



Heiko Ihle



Shane Nagle



Eric Winmill

As of August 8, 2023, source S&P Capital IQ

²⁾ Per the Company's most recent quarterly financial statements ending June 30, 2023


³⁾ Refer to Gold Royalty Press Release dated Feb 13, 2023

Cozamin Copper-Silver Mine

Immediate Cashflow from a High-Quality Operation

Cozamin Overview

Operator	CAPSTONE
Location	Zacatecas, Mexico
Gold Royalty Interest	1% NSR over the Calicanto and Vicochea claims
Commodities	Cu, Ag
Asset Stage Start Date	Operating
Avg. Expected Production	20kt Cu,1.3 Moz Ag per year ⁽¹⁾
Life of Mine	Mine life to 2030 based on Reserves only
	P&P: 168 kt (10.2 Mt @ 1.65% Cu)
Mineral Resources ⁽¹⁾	M&I: 311 kt (19.7 Mt @ 1.58% Cu)
	Inferred: 88 kt (12.3 Mt @ 0.72% Cu)



Based on the NI 43-101 Technical Report titled "NI 43-101 Technical Report on the Cozamin Mine, Zacatecas, Mexico" prepared for Capstone Copper Corp. with an effective date of January 1, 2023. A copy of this report is available under Capstone's profile on SEDAR+ at www.sedarplus.ca.
 Mineral Resource inclusive of Mineral Reserves

Cozamin Copper-Silver Mine

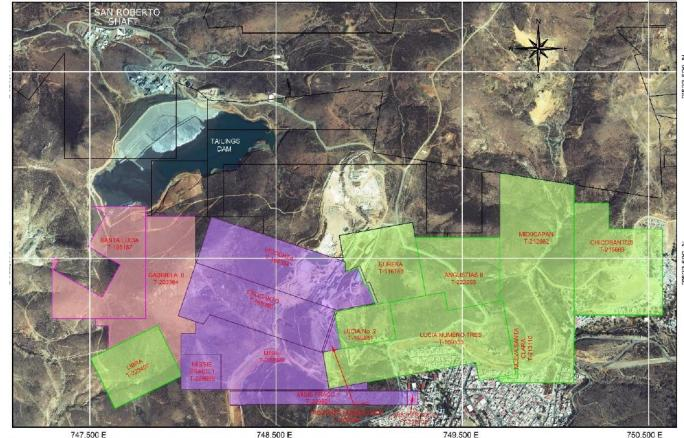
1st Quartile Cash Cost Mine with a Track Record of Exploration Success

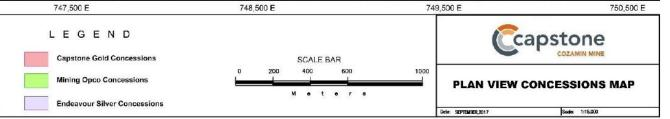
Technical Report Summary¹

Royalty Area	Endeavour Silver Concessions – Vicochea & Calicanto
Mining Method	Combination of longhole stoping & cut-and-fill
Expected Avg. Production	2023-2030: 20kt Cu; 1.3Moz Ag 2023-2027: 24kt Cu; 1.7Moz Ag
1st Quartile Cash Costs	2023-2030: \$1.51/lb Cu 2023-2027: \$1.46/lb Cu
Resource Inclusion Upside	Only reserves scheduled in mine plan

Exploration

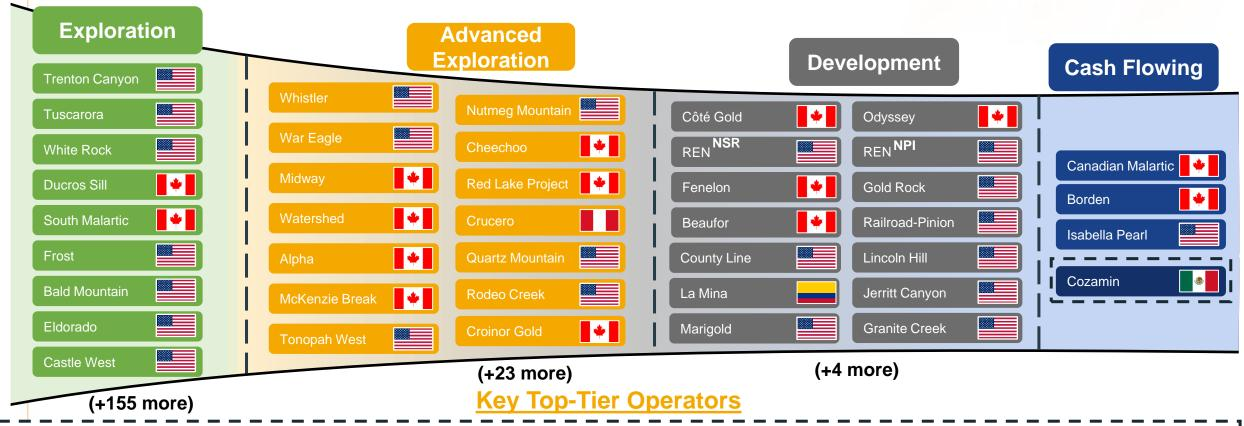
Key Targets	Mineralization remains open along strike to the east and west, and down dip of the main vein systems: the Mala Noche Vein and the Mala Noche Footwall Zone
2023 Exploration Plan	Brownfield exploration to increase resource to reserve conversion





Gold Royalty Moving Forward

Robust Sources of Growth Coming Into Production

























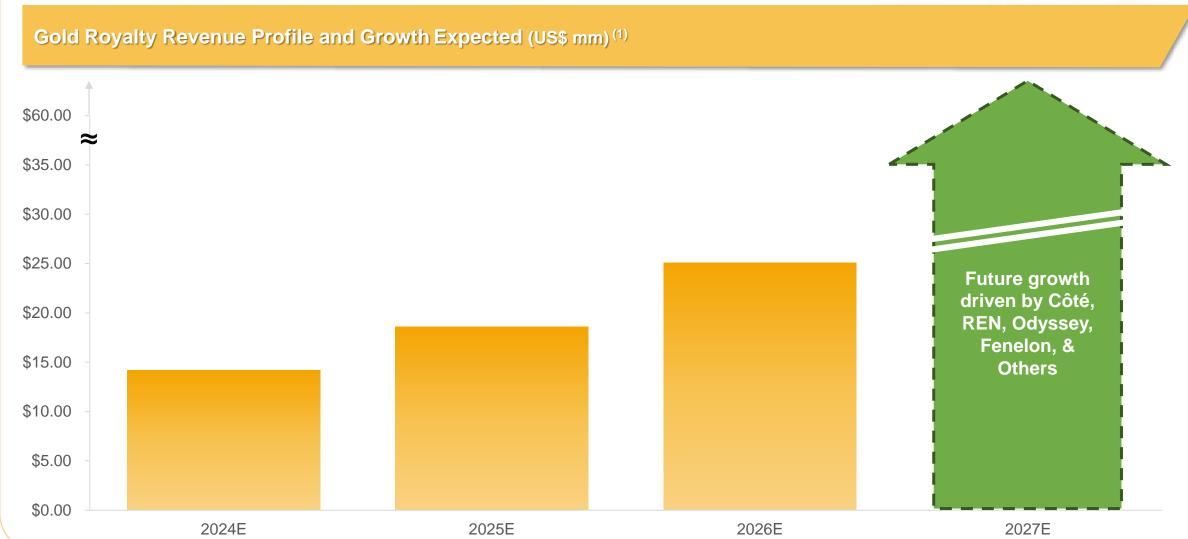






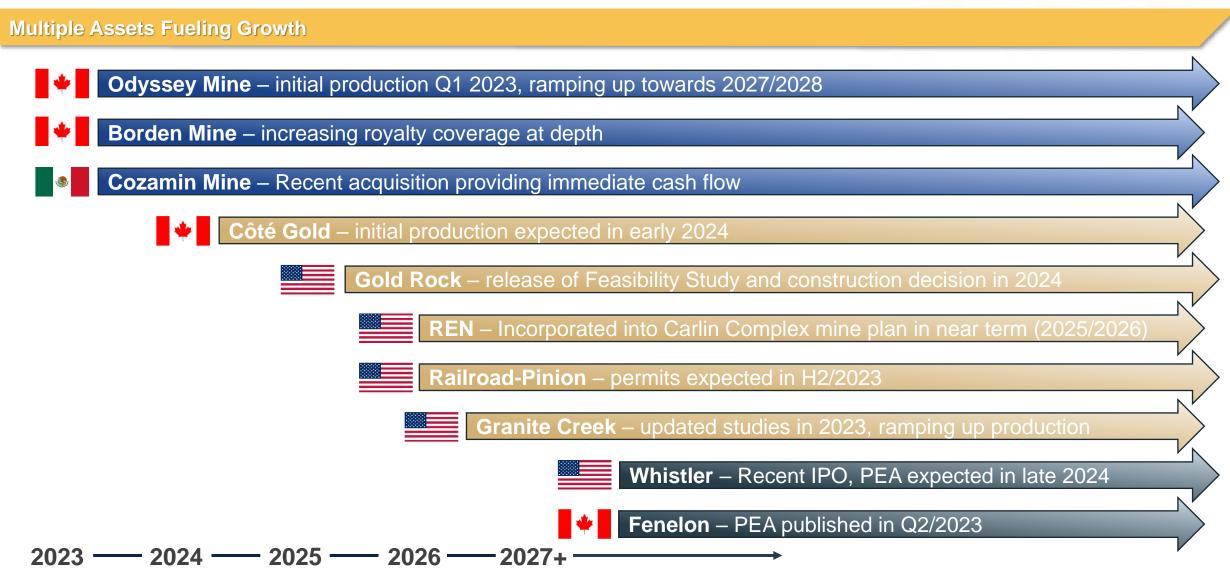
Gold Royalty Moving Forward

Sector Leading Organic Revenue CAGR of ~60% (2023 - 2026)



Revenue Growth Expected from Development Assets

Several projects are advancing with production expected in the near term



Portfolio Updates

Key Assets Advancing on Budget and Schedule

Odyssey Mine



Updated 2023 mine plan outlines production ramping up at East Malartic and Odyssey North in 2028-2030. Internal Zones represent near term upside.

Côté Gold Project

Construction is >80% complete, on track for first production in early 2024.



Ren Project

Continued investment to boost productivity and accelerate development.



Fenelon Gold Project



2023 PEA outlined a 12.3 mine life with average annual production of 212,000 ounces

Granite Creek Mine Project

Accelerating infrastructure development at the high-grade South Pacific Zone, progressing towards full commercial production.



Whistler Gold-Copper Project

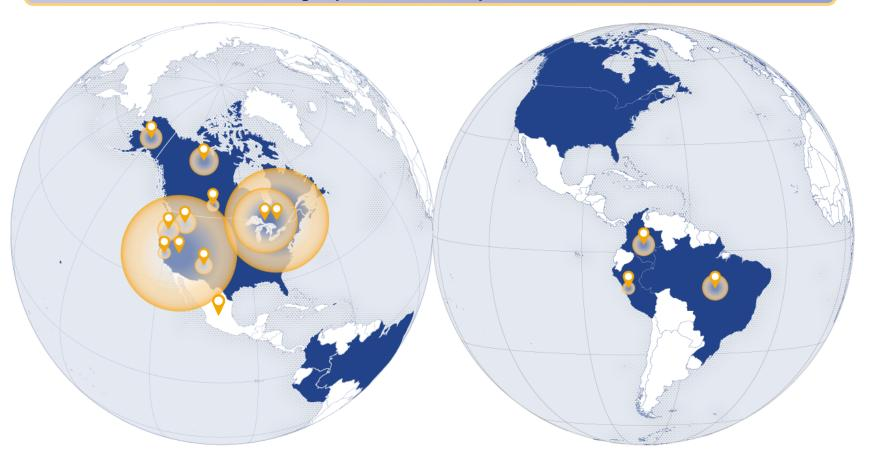
Fully funded and permitted for inaugural exploration program; state funded support for access road; PEA expected in 2024.



Free Exploration Upside Exposure

Gold Royalty's portfolio of over 200 royalties is anchored in the best mining jurisdictions in the world, on high-quality assets, with the best operating partners in the sector.

Over 700,000 meters of drilling in 2022 on underlying properties and over 600,000 meters of drilling expected to be completed in 2023⁽¹⁾



Canada Quebec Ontario **Northwest Territories** Saskatchewan U.S. Nevada Alaska Idaho Oregon **New Mexico** California Mexico **Brazil** Colombia

Peru

Our Commitment to Sustainability

Gold Royalty is committed to the highest standards of sustainability, partnering with operators who are leaders in Environmental, Social and Governance (ESG) practices.



Best Practice Disclosure -Inaugural Sustainability Report and Asset Handbook



16

goldroyalty.com / NYSE: GROY GoldRoyalty...

Gold Royalty Corp.

Investment Highlights



A Better Way to Invest in Gold

- Precious metals focused
- Insulated from operating and capital cost inflation
- Diversified asset exposure
- Free exposure to exploration investment



Quality Portfolio with Tier 1 Royalties in North America

- Diverse portfolio of over 200 royalties anchored in the best mining jurisdictions in the world
- Cornerstone royalties on tier 1, long life assets operated by premier mining companies in the industry
- Multiple assets entering or ramping up production in the near term
- Significant exploration investment across the portfolio



Experienced Management Team & Board

- Over 400 years of collective experience
- Operating background gives a clear-eyed view of the underlying risks in our investments
- Breadth of experience across finance, operations, engineering, geology, and capital markets

goldroyalty.com / NYSE: GROY GoldRoyalty...

17



GoldRoyalty///

Q&A

Contact Info:

Email: info@goldroyalty.com

TF: +1 (833) 396-3066


1030 West Georgia Street, Suite 1830,

Vancouver, British Columbia, V6E 2Y3 Canada

18

goldroyalty.com / NYSE: GROY GoldRoyalty///

GoldRoyalty///



Leadership Team

Balance of Technical and Capital Markets Experience



David Garofalo Chairman & CEO



Andrew Gubbels Chief Financial Officer



John Griffith
Chief Development Officer



Samuel Mah Vice President, Evaluations



Jerry BaughmanVice President, Nevada Select
Royalty Inc.



Alastair Still
Director of Technical Services



Peter Behncke
Manager, Corporate
Development & Investor
Relations



Katherine ArblasterVice President, Sustainability & ESG



Yong-Jae Kim General Counsel

20

goldroyalty.com / NYSE: GROY GoldRoyalty.//

Board and Advisors

Balance of Technical and Capital Markets Experience



David GarofaloChairman & CEO



Warren Gilman
Director



Alan Hair Director



Glenn Mullan Director



Karri Howlett
Director



Ken Robertson
Director



Angela Johnson Director



Ian TelferCo-Chair of the
Advisory Board



Amir Adnani Co-Chair of the Advisory Board



Trey Wasser Advisor



Tim Young Advisor

21

goldroyalty.com / NYSE: GROY GoldRoyalty.//

Cornerstone Royalty on One of Canada's Largest Gold Mines

Royalty Overview

Operator	AGNICO EAGLE
Location	Québec, Canada
Gold Royalty Interest	3% NSR over northern part of the Odyssey Project and other surrounding royalties
Commodities	Au
Asset Stage Start Date	Development 2023 Q1
Expected Production	500-600 koz per year ⁽¹⁾
Life of Mine	Mine life to at least 2042 - based on approx. half of current resources ⁽²⁾
	P&P: 3,206 (106.7 Mt @ 0.93 g/t)
Mineral Resources ⁽²⁾	M&I: 6,165 koz (64.2 Mt @ 2.99g/t)
	Inferred: 9,364 koz (138.1 Mt @ 2.11 g/t)



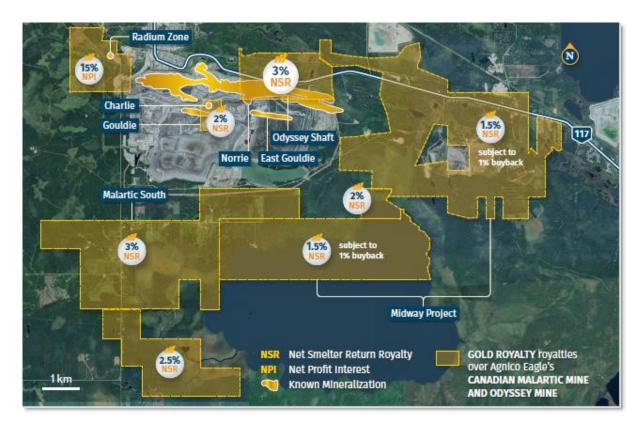


Based on Agnico Eagle Press Release dated June 20, 2023.

Increased Production & Significant Exploration

Coverage Summary

- 3% NSR over the Odyssey North deposit, the majority of the East Malartic deposit, the Internal Zones, and a portion of the Norrie Zone.
- 1.5% NSR over the Midway project which lies to the east of Odyssey and just south of the Camflo Mine.







23

goldroyalty.com / NYSE: GROY Source: Photos from Agnico Eagle Website GoldRoyalty

Development on Schedule and Continuing to Grow

Recent Updates

Development:

- First production blast at Odyssey South in March 2023
- Development reached below Odyssey South ore body and first shaft access point.
- Ramp access reached the bottom of the Odyssey South deposit and the first shaft access point at level 54.
- · Construction and development activities remain on schedule.

Exploration:

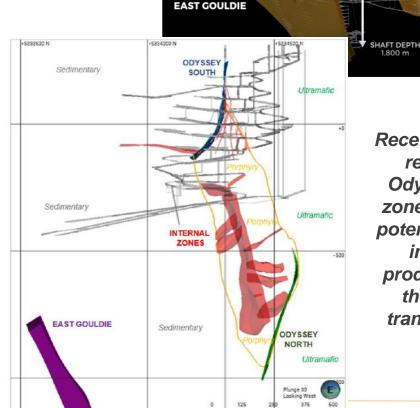
goldroyalty.com /

NYSE: GROY

- Step-out drilling to the west of East Gouldie had strong results near the Norrie Zone near Gold Royalty's coverage.
- Step-out drilling to the east near Malartic Rand, Camflo, and Midway resulted in strong results near Gold Royalty's coverage over the Midway property.
- Infill drilling at South Odyssey improves confidence for increased resource conversion in mine plan.

Agnico Eagle closed acquisition of Yamana's Canadian Assets (2023 Q1):

 Agnico Eagle acquired Yamana's 50% interest in Canadian Malartic and its other Canadian assets.



EAST MALARTIC

Recent positive drill results in the Odyssey internal zones indicate the potential for further increases in production during the 2023-2028 transition period.

ODYSSEY SOUTH

ODYSSEY NORTH

Source: Agnico Eagle 2023 Q1 Earnings Call Presentation.

²⁾ Source: Agnico Eagle Odyssey Site Video (from webpage).

Source: Based on Agnico Eagle Press Release dated June 20, 2023 and July

Canadian Malartic Complex Internal-Study

Internal-Study Update

Odyssey and Internal Zones (3.0% NSR):

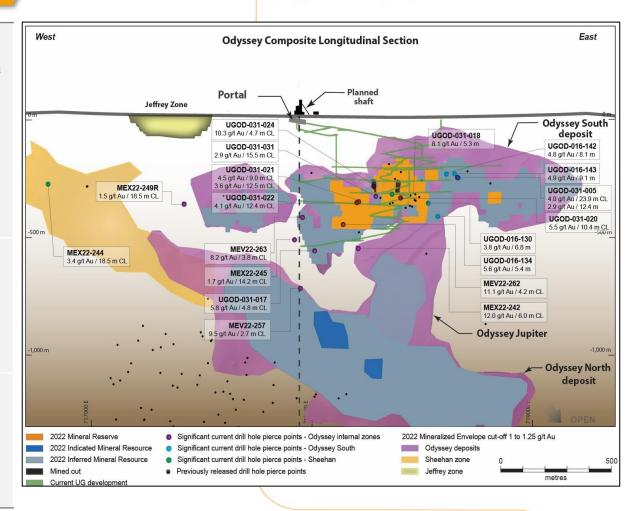
- Odyssey South production commenced in March 2023 with expected production of 50,000 ounces in 2023
- Infill drilling has provided strong exploration results for Odyssey South and Internal Zones with potential to further expand resource base
- Agnico Eagle highlights the potential for the Internal Zones to supplement the production plan during the transition period from 2023 to 2028
- Odyssey North expected to commence in 2028, ramping up to 3,500 tpd.

East Malartic (3.0% NSR):

- Expected capital expenditure of ~\$140M to access the East Malartic deep area
- Production expected to commence in 2030, ramping up to 3,200 tpd and currently planned until 2042, with potential to further extend the life of mine through higher resource inclusion

Midway (0.5% NSR):


- First-stage exploration program will outline potential emerging targets from the Canadian Malartic, Rand Malartic, Camflo and Midway properties
- Best emerging targets from the first-phase of exploration will be allocated 40,000m of additional drilling for 2023



Odyssey (Canadian Malartic Underground) Odyssey South Expected to Enter Production in 2023

Upcoming Developments(1)

2024	Odyssey South ramp-up to 3,400 tpd
2023-2028	Potential for Internal Zones to supplement production profile
2027H1	Initial Production from the Shaft
2028	Initial Production from Odyssey North
2030	 Odyssey North ramp-up to 3,500tpd Initial Production from East Malartic



Côté Gold Project

Tier 1 Generational Asset with Ongoing Development & Exploration Success

Royalty Overview

goldroyalty.com / NYSE: GROY

Operator ⁽¹⁾	IAMGOLD® CORPORATION
Location	Ontario, Canada
Gold Royalty Interest	0.75% NSR over southern portion of the Mine
Commodities	Au
Asset Stage Est. Start Date	Development 2024 Q1
Expected Production	First 6-year Average: 495 koz per year LOM Average: 365 koz per year
Life of Mine ⁽²⁾	Mine life to at least 2041
Mineral Reserves & Resources ⁽²⁾	P&P: 7.2 Moz (233.0 Mt @ 0.96 g/t) M&I: 10.2 Moz (365.5 Mt @ 0.87 g/t) Inferred: 3.8 Moz (189.6 Mt @ 0.63 g/t)

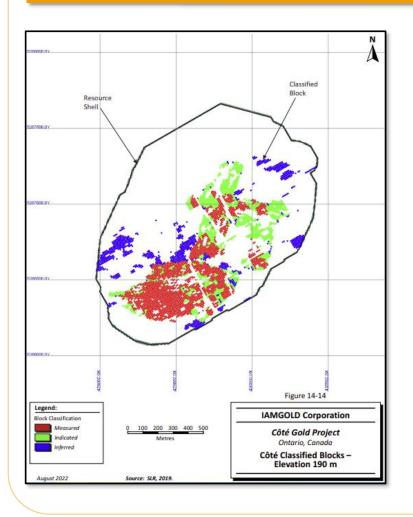


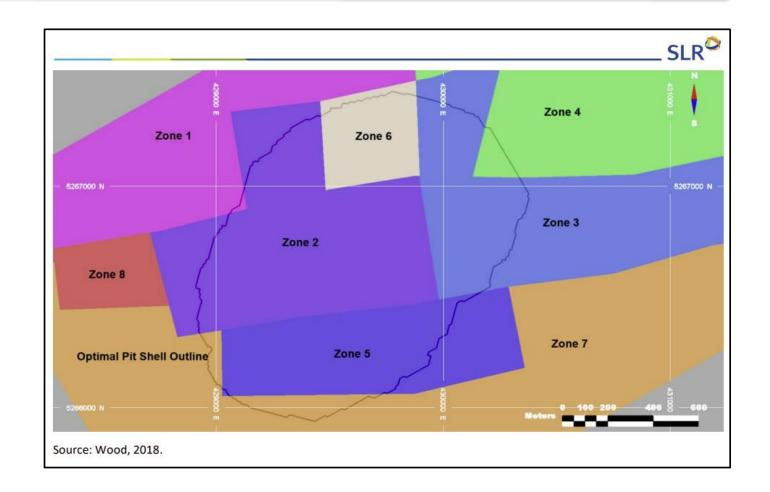


Project Ownership is a 70%/30% Joint Venture between IAMGOLD and Sumitomo respectively for 92.5% of the asset.

Côté Gold ProjectRoyalty Coverage over Current Mineralization

Coverage Summary (Zones 5 & 7)





Côté Gold Project

Fully Funded Advanced Construction Project

Recent Updates(1)

Development:

- The Project is approximately 80% complete.
- ~1,500 workers on site, the project is nearing peak capacity.

Capital Costs (100% basis):

- Incurred \$2.0 billion in costs to March 31, 2023.
- Estimated attributable remaining capital expenses to complete construction and bring Côté Gold into production is \$890-\$1,000 million. (\$625-\$700 million on a 70% basis)

Project Financing:

- IAMGOLD had liquidity of \$789.4 million as at March 31, 2023.
- Closed sale of the Rosebel mine for cash consideration of \$360 million in 2023 Q1.
- Signed agreement to sell Bambouk assets (Boto, Karita, Diakha) for cash consideration of \$282 million (expected to close in 2023 Q2/Q3).
- Funding agreement with SMM for up to \$340 million with option to repurchase incremental interest.





Côté Gold Project

On-Track for First Gold Pour in 2024 Q1



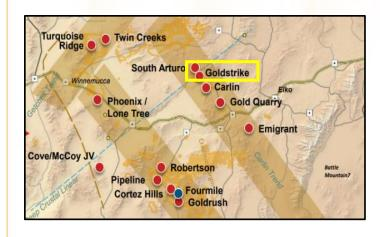
REN Project

Northern Underground Extension of the Goldstrike Mine

Royalty Overview

goldroyalty.com / NYSE: GROY

Operator ⁽¹⁾	NE ADA NEWMONT.
Location	Nevada, USA
Gold Royalty Interest	1.5% NSR and 3.5% NPI
Commodities	Au
Asset Stage	Development
Expected Production / Life of Mine	Barrick aiming to incorporate into the mine plan in the "short term"
Mineral Resources ⁽²⁾	M&I: 60 koz (0.1 Mt @ 11.0 g/t) Inferred: 1,600 koz (7.4 Mt @ 6.6 g/t)





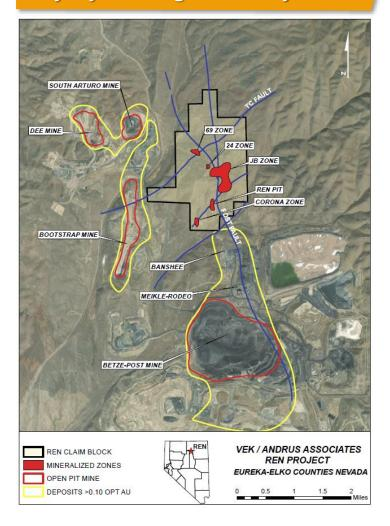
GoldRoyalty///

Per Barrick 2022 Mineral Reserves and Resources at December 31, 2022.


REN Project

Full Coverage Over Key Areas of Mineralization

Royalty Coverage Summary



Goldstrike Mine Infrastructure(1)





REN Project

Resource Growth Expected in 2023

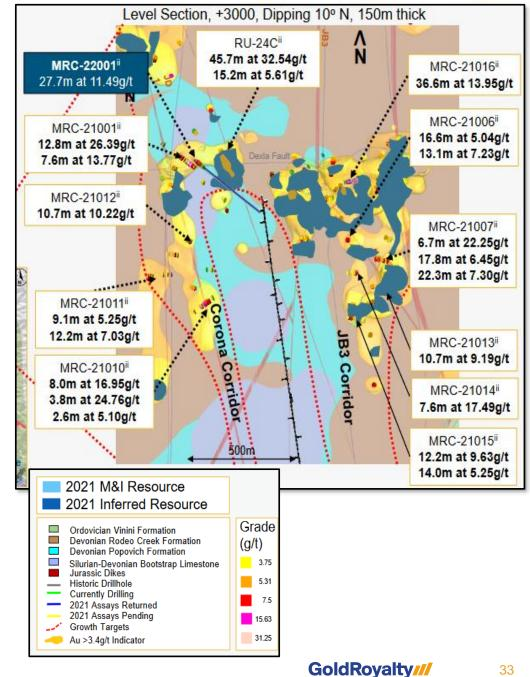
Recent Updates

Exploration:

- Drilling continues to grow inferred resources in significantly sheared JB Zone.
- Growing confidence in the continuity of mineralization in the Corona Corridor.
- Results are expected to further expand the resource footprint.
- · Remaining drilling this year will continue to focus on the exploration potential in the JB Zone and expand the western Corona Corridor.

Upcoming Developments

2023	Continued Exploration and Mining Study Work
2024	Updated Mineral Resource Estimate
"Near Term"	Barrick expected to incorporate REN into the Carlin Complex Production Plan in the near term



Borden Mine

Increasing Coverage at Depth

Royalty Overview

Operator ⁽¹⁾	Newmont
Location	Ontario, Canada
Gold Royalty Interest	0.5% NSR over underground workings at Borden Lake
Commodities	Au
Asset Stage	Producing
Expected Production ⁽¹⁾	~100 koz per year
Life of Mine ⁽²⁾	Mine life to at least 2027
	P&P: 950 koz (4.1 Mt @ 7.14 g/t)
Mineral Reserves & Resources ⁽²⁾	M&I: 560 oz (3.0 Mt @ 5.77g/t)
	Inferred: 410 koz (2.3 Mt @ 5.49 g/t)



Based on mine plan and historical production.

Borden Mine

Increasing Coverage at Depth

Recent Updates

Production:

- Achieved commercial production in late 2019 projecting over 100,000 ounces of annual production.
- Ore from Borden is processed at Porcupine's mill near Timmins, Ontario, profitably extending operations at the Porcupine complex.
- Features state-of-the-art health and safety controls, digital mining technologies and processes, and low-carbon-energy vehicles.

Upcoming Developments

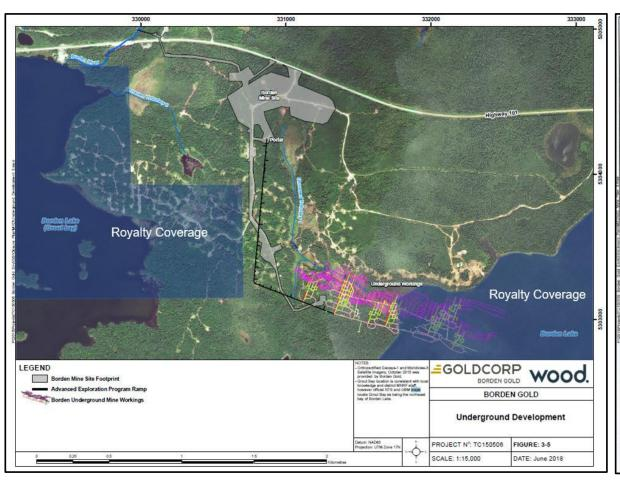
2027+

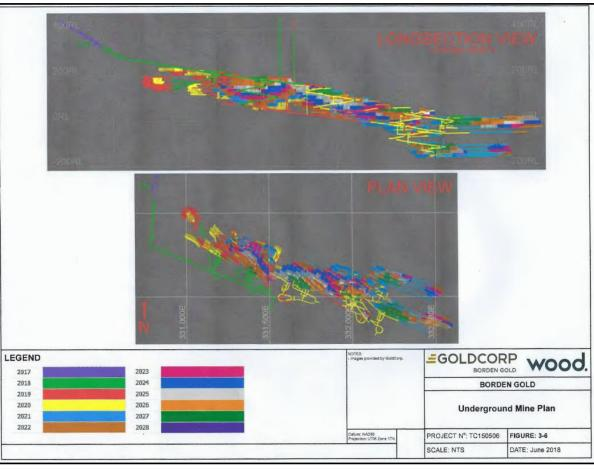
Potential mine life extension through exploration at Porcupine complex.



Borden Mine

Increasing Coverage at Depth



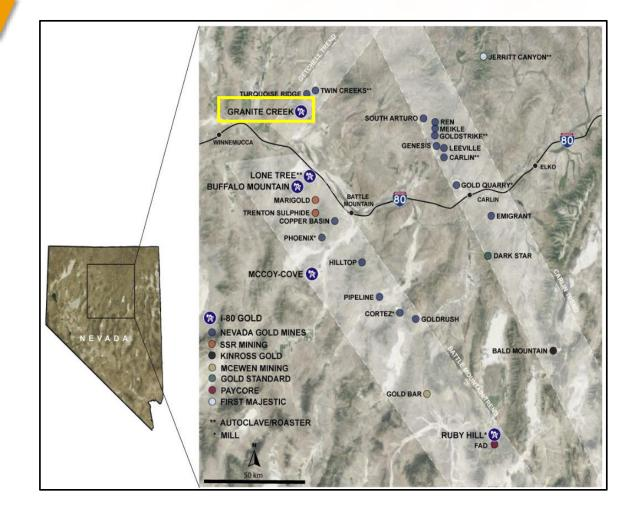


GoldRoyalty///

Granite Creek

High-Grade Mine Ramping up Production

Royalty Overview	
Operator	GOLD CORP
Location	Nevada, USA
Gold Royalty Interest	10.0% NPI ⁽¹⁾
Commodities	Au
Asset Stage Start Date	Underground Producing, Open Pit in Development
Life of Mine ⁽²⁾	~10+ Years
Mineral Resources ⁽²⁾	Underground Mineral Resources
	M&I: 337 koz (1,008 kt @ 10.40 g/t)
	Inferred: 319 koz (741 kt @ 13.41 g/t)
	Open Pit Mineral Resources
	M&I: 1,291 koz (28,306 kt @ 1.42 g/t)
	Inferred: 62 koz (1,531 kt @ 1.26 g/t)



¹⁾ Royalty is subject to a 120koz production hurdle of which 7koz have been produced.



²⁾ Source: i-80 Technical report titled "Preliminary Economic Assessment NI 43-101 Technical Report Granite Creek Mine Project" with an effective date of May 4, 2021

³⁾ Image Source: i-80 Gold website

Granite Creek

Updated Feasibility Study Expected in 2023

Recent Updates

Exploration:

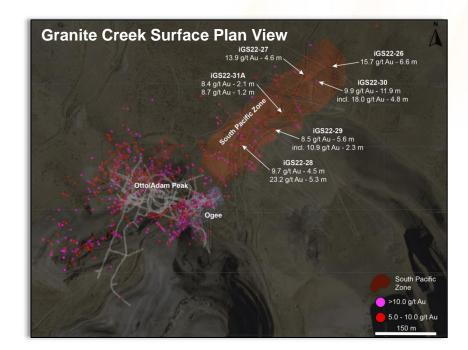
- 30,000-meter drill program in 2022 discovered the South Pacific Zone.
- "The continuity of high-grade mineralization makes the SPZ a priority for development and we look forward to continued expansion drilling in the new year."
 Tyler Hill, i-80 Gold Senior Geologist

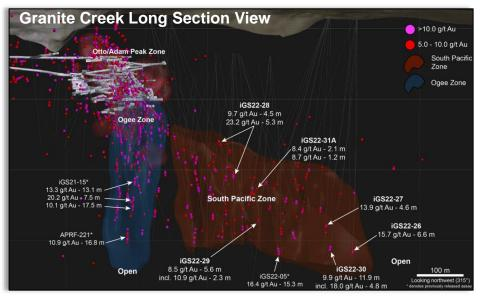
Production:

- Production ramp-up commenced in 2022 and is ramping up from 450 tpd to 1,000 tpd to target commercial production in 2023 Q4.
- Ore is currently being processed off site under a toll milling agreement.

Upcoming Developments

2023 Q3	Updated Feasibility Study for the Ogee Zone and initial resource and PEA for the South Pacific Zone
2023 Q4	Underground mining ramping up to 1,000 tpd (commercial production)
120 koz	Production threshold met on NPI







Fenelon Gold Project

Continued Exploration Success, Published PEA

Royalty Overview

Operator	WALLBRIDGE TSX: WM
Location	Québec, Canada
Gold Royalty Interest	2.0% NSR over the Fenelon Gold Project
Commodities	Au
Asset Stage	Advanced Exploration PEA published in 2023 Q2
Expected Production	Annual average production: 212,000 ounces Au Peak production: 240,000 ounces Au
Life of Mine	12.3 years
Mineral Resources ⁽¹⁾	M&I: 2.37 Moz (21.66 Mt @ 3.40 g/t) Inferred: 1.72 Moz (18.46 Mt @ 2.89 g/t)





Fenelon Gold Project

Continued Exploration Success, Published PEA

Recent Updates

Preliminary Economic Assessment (PEA):

- Average annual gold production of 212,000 oz over 12.3 years.
- Average annual free cash flow of \$157 million over life of mine ("LOM").
- After-tax NPV of \$721 million at gold price of US\$1,750 After-Tax IRR of 18%
- After-tax NPV of \$1,070 million at gold price of US\$1,950, After-Tax IRR of 24%
- Initial capital expenditures of \$645 million.
- Sustaining capital expenditures of \$594 million.
- Total cash costs of US\$749/oz.
- All-in-sustaining costs of US\$924/oz.

Exploration:

- Updated mineral resource released (2023 Q1):
 - 2.37 Moz indicated (84% increase in grade)
 - 1.72 Moz inferred (85% increase in grade)
- ~15,000 meters of diamond drilling expected in 2023 (large step-out).
- Focus on expansion of known mineralization and exploration.
- Continued exploration success with new gold zones discovered.

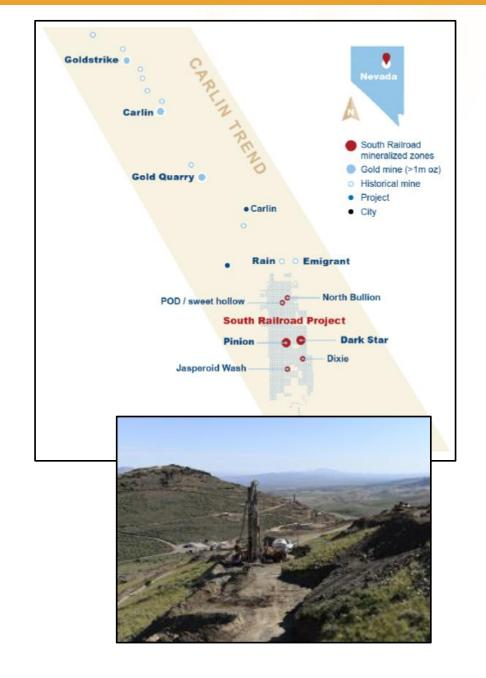


Railroad-Pinion

Permitting and Resource Expansion Underway

Royalty Overview

Operator	ORLA
Location	Nevada, USA
Gold Royalty Interest	0.44% NSR over Dark Star & Pinion areas
Commodities	Au, Ag
Asset Stage	Development
Expected Production ⁽¹⁾	~124 koz per year
Life of Mine	~8+ Years
	P&P: 1.6 Moz Au (0.77 g/t), 6.1 Moz Ag (2.93 g/t)
Mineral Resources ⁽²⁾	M&I: 1.8 Moz Au (0.74 g/t), 7.1 Moz Ag (2.93 g/t)
	Inferred: 0.7 Moz Au (1.00 g/t), 0.09 Moz Ag (0.13 g/t)



¹⁾ Based on Orla Mining Corporate Presentation – March 2023.

Source: Orla Technical report titled "South Railroad Project Form 43-101F1 Technical Report Feasibility Study" with an effective date of February 23, 2022

³⁾ Image Source: Orla Mining Corporate Presentation – March 2023.

Railroad-Pinion

Permitting and Resource Expansion Underway

Recent Updates

Orla closed acquisition of Gold Standard Ventures (2022 Q3):

- Solidifies Orla's strategy to become a growth-orientated, low-cost, mid-tier gold producer.
- Began integrating South Railroad project into their production plans.

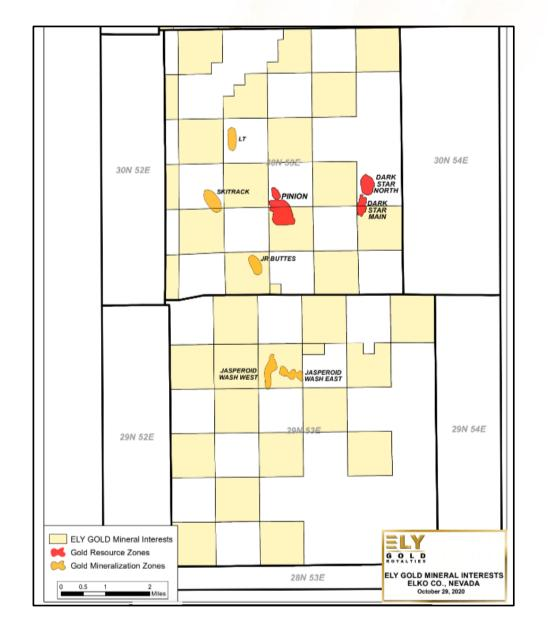
Exploration:

- Focus on upgrading and increasing oxide resources at satellite deposits.
- Accelerated exploration program to define oxide resources.
- Significant results received from multiple satellite mineralized zones (Pinion, Jaseroid Wash).
- Drill testing multiple exploration targets (Dark Star, Pinion).
- Resource conversion and expansion in South Railroad areas (Dark Star, Pinion, Jasperoid Wash).

Upcoming Developments

2024 Obtain Records of Decision (final permits for construction)

2025 Commence construction



GoldRoyalty///

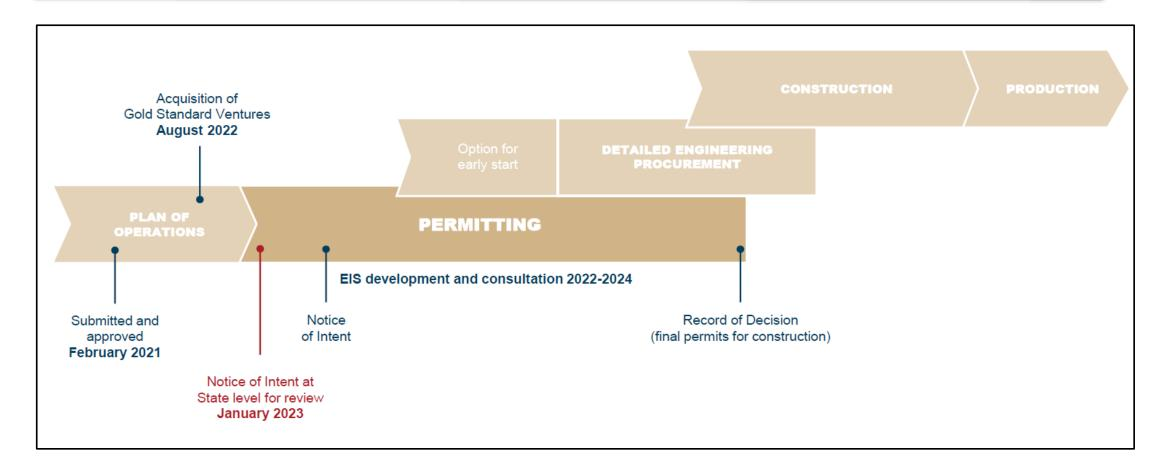
¹⁾ Based on Orla Mining Corporate Presentation – March 2023.

²⁾ Image Source: Orla Mining Corporate Presentation – March 2023.

Railroad-Pinion

EIS Development & Consultation 2022-2024

Development Timeline

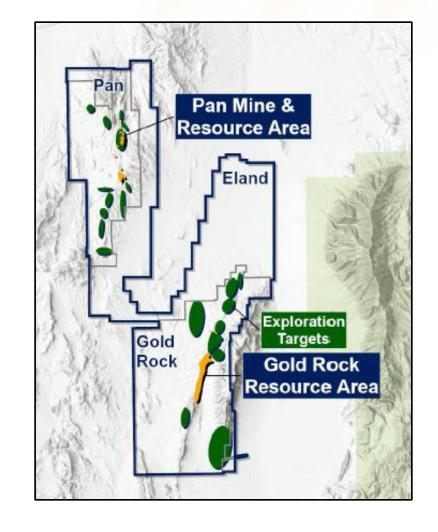


Gold Rock Project

Recent Discoveries with Technical Studies Underway

Royalty Overview

Operator	CALIBRE MINING CORP
Location	Nevada, USA
Gold Royalty Interest	0.50% NSR
Commodities	Au
Asset Stage	Development Feasibility expected in 2024
Drilling	35,000 meters in 2023
Mineral Resources ⁽¹⁾	M&I: 0.40 Moz (19.0 Mt @ 0.66 g/t) Inferred: 0.08 Moz (2.70 Mt @ 0.97 g/t)



¹⁾ Source: Technical Report titled "Technical Report on the Preliminary Economic Assessment of the Gold Rock Project, White Pine County, Nevada, USA" with an effective date of March 31, 2020.



Gold Rock Project

Recent Discoveries with Technical Studies Underway

Recent Updates

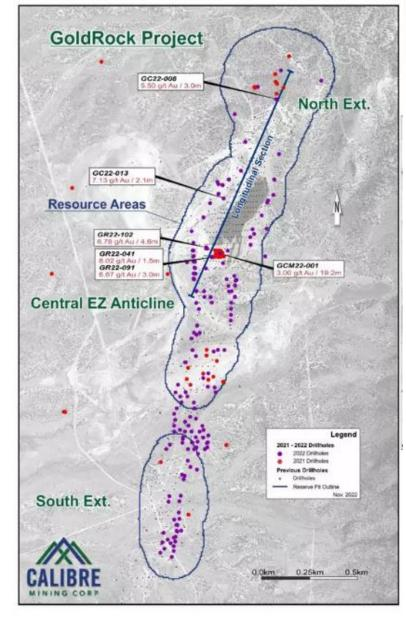
Exploration:

- Discovery of Carlin-type high-grade sulphide mineralization at depth (2022 Q4):
 - 5.5 g/t Au over 3.0m; 7.1 g/t Au over 2.1m
 - 6.6 g/t Au over 5.8m; 4.1 g/t Au over 8.1m
 - 6.7 g/t Au over 3.0; 6.8 g/t over 4.6m
- Existing federal permits allow for sulphide treatment, providing opportunity to process potentially higher-grade material found at depth.
- · Shifting focus beyond near surface oxide deposits.
- Technical and exploration studies underway.
- Location on Battle Mountain—Eureka gold trend supports Gold Rock as a viable target for deeper, higher-grade mineralization seen in other prolific deposits to the north.

Upcoming Developments

2024

Release of Feasibility Study and construction decision



Whistler Gold Project

Emerging Gold & Copper District with Exploration Upside

Royalty Overview

Operator	U.S. ** GOLDMINING
Location	Alaska, USA
Gold Royalty Interest	1% NSR + Option ⁽¹⁾ to acquire an additional 0.75% NSR
Commodities	Au, Ag, Cu
Asset Stage	Advanced Exploration PEA expected in late 2024
Mineral Reserves & Resources ⁽²⁾	Indicated: 2.99 Moz (118.2 Mt @ 0.79 g/t) Inferred: 6.45 Moz (317.0 Mt @ 0.63 g/t)





Source: Whistler Technical Report titled "NI 43-101 Mineral Resource Estimate for the Whistler Project" with an effective date of June 11, 2021.



Drilling at Whistler Project, 201

³⁾ Image Source: U.S. GoldMining Corporate Presentation – April 2023.

Whistler Gold Project

Fully Permitted for Exploration

Recent Updates

Financing:

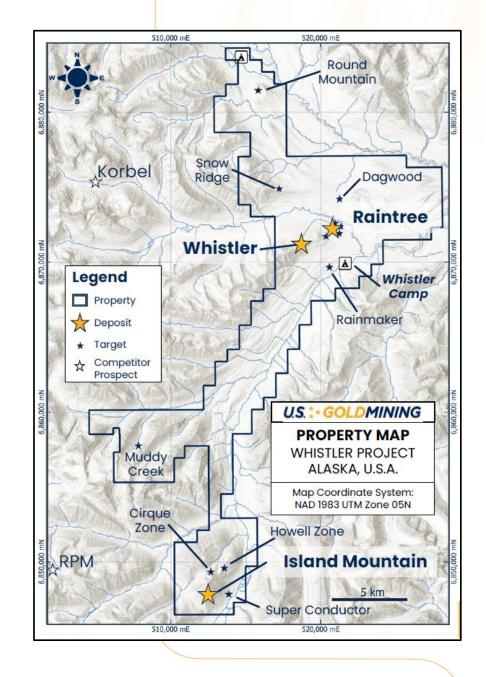
- Successfully closed IPO for total proceeds of \$20 million (2023 Q2).
- Use of funds to fund exploration and development activities at Whistler.

Exploration:

- Focus to upgrade MRE classification (covert resource from inferred to indicated).
- · Advance geological models to improve resource model quality.
- Wingspan exploration potential to existing deposits (expand existing resources).
- Target Whistler "corridor" satellite resources through delineation of known porphyry centers and testing of additional porphyry targets for new discoveries.
- Explore Whistler property for additional porphyry, intrusion-related and/or epithermal mineralization.

Upcoming Developments

2023	Exploration Program to upgrade and grow existing resource
2024	Release of Preliminary Economic Assessment





GoldRoyalty///

Contact Us

Email: info@goldroyalty.com

TF: +1 (833) 396-3066

1030 West Georgia Street, Suite 1830,

Vancouver, British Columbia, V6E 2Y3 Canada

48

goldroyalty.com / NYSE: GROY GoldRoyalty.//