# GoldRoyalty/// Operating and Financial Results Investor Webcast

November 15, 2023

### **Disclaimer**

#### **Cautionary Note Regarding Forward-Looking Statements**

The information contained herein includes "forward-looking information" and "forward-looking statements" within the meaning of applicable Canadian and U.S. securities laws (collectively, "forward-looking statements") concerning the business, operations and financial performance of Gold Royalty Corp. ("GRC" or the "Company") and, in some instances, the business, mining operations and performance of GRC's counterparties. Forwardlooking statements include, but are not limited to, statements with respect to the activities, events or developments that GRC expects or anticipates will or may occur in the future, including those regarding estimated future total revenues and option proceeds, expected future cash flows from the Company's royalties and similar interests; expectations regarding the development of the projects underlying the Company's royalty interests and future production and operations thereon; and expectations regarding the Company's growth and statements regarding the Company's plans and strategies. Such statements can be generally identified by the use of terms such as "may", "will", "expect", "intend", "believe", "plans", "anticipate" or similar terms. Forwardlooking statements are based on the then current expectations, beliefs, assumptions, estimates and forecasts about GRC's business and the industry and markets in which it operates. Forward-looking statements are made based upon numerous assumptions and although the assumptions made by the Company in providing forwardlooking statements are considered reasonable by management at the time, there can be no assurance that such assumptions will prove to be accurate. Forward-looking statements also involve known and unknown risks and uncertainties and other factors, which may cause actual results, performances and achievements of GRC to differ materially from any projections of results, performances and achievements, including, without limitation, any inability of the operators of the properties underlying the Company's royalty interests to execute proposed plans for such properties or to achieve planned development and production estimates and goals, risks related to the operators of the projects in which the Company holds interests, including the successful continuation of operations at such projects by those operators, risks related to exploration, development, permitting, infrastructure, operating or technical difficulties on any such projects, the influence of macroeconomic developments and the ability of the Company to carry out its growth plans and other factors set forth in the Company's publicly filed documents with the Securities Exchange Commission (the "SEC"), including the Company's Annual Report on Form 20-F available on the Company's website at www.goldroyalty.com and at www.sec.gov and www.sedarplus.ca.

Although the Company has attempted to identify important factors that could cause actual results to differ materially from those contained in the forward-looking statements, there may be other factors that cause results not to be as anticipated, estimated or intended. There can be no assurance that forward-looking information and statements will prove to be accurate, as actual results and future events could differ materially from those anticipated, estimated or intended and even if events or results described in the forward-looking statements are realized or substantially realized, there can no assurance that they will have the expected consequences to, or effects on, GRC. Accordingly, readers should not place undue reliance on forward-looking statements and are cautioned that actual outcomes may vary. Any forward looking statement speaks only as of the date on which it is made, reflects management's current beliefs based on current information and the Company undertakes no obligation to update or reissue forward-looking statements as a result of new information or events except as required by applicable securities laws.

#### **Technical Information**

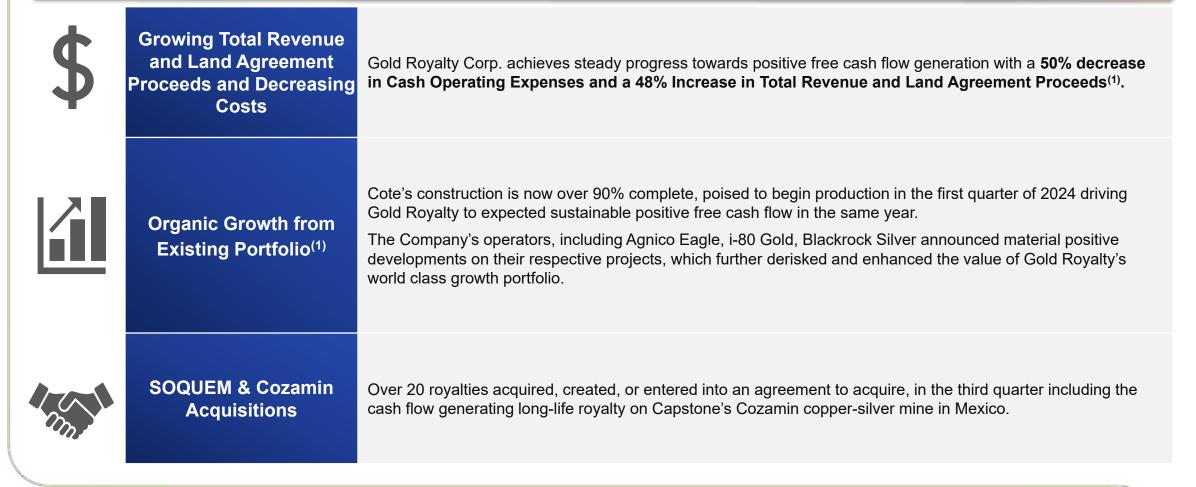
Alastair Still, P.Geo., the Director of Technical Services of the Company, is a qualified person as such term is defined under National Instrument 43-101 – Standards of Disclosure for Mineral Projects ("NI 43-101") and subpart 1300 of Regulation S-K ("SK1300") and has reviewed and approved the scientific and technical information contained herein.

Disclosure relating to properties in which GRC holds royalty or other interests is based on information publicly disclosed by the owners or operators of such properties. The Company generally has limited or no access to the properties underlying its interests and is largely dependent on the disclosure of the operators of its interests and other publicly available information. The Company generally has limited or no ability to verify such information. Although the Company does not have any knowledge that such information may not be accurate, there can be no assurance that such third-party information is complete or accurate. In addition, certain information publicly reported by operators may relate to a larger property than the area covered by the Company's interests, which often may only apply to a portion of the overall project area or applicable mineral resources or reserves. It cannot be assumed that all or any part of a measured, indicated or inferred resource will ever be upgraded to a higher category. "Inferred mineral resources" have a greater amount of uncertainty as to their existence and their economic and legal feasibility. Therefore, readers are cautioned not to assume that all or any part of the "inferred mineral resources" exist.

Unless otherwise indicated, the technical and scientific disclosure contained or referenced in this presentation, including any references to mineral resources or mineral reserves, was prepared by the project operators in accordance with NI 43-101, which differs significantly from the requirements of SK1300 applicable to domestic issuers. Under SK1300, the SEC recognizes estimates of "measured mineral resources", "indicated mineral resources" and "inferred mineral resources". In addition, the SEC has amended its definitions of "proven mineral reserves" and "probable mineral reserves" to be substantially similar to the corresponding Canadian Institute of Mining, Metallurgy and Petroleum ("CIM") – CIM Definition Standards on Mineral Resources and Mineral Reserves (the "CIM Definition Standards"), adopted by the CIM Council, as amended. U.S. readers are cautioned that while terms are substantially similar to CIM Definition Standards, there are differences in the definitions and standards under SK1300 and the CIM Definition Standards. Accordingly, the scientific and technical information contained or referenced in this presentation may not be comparable to similar information made public by U.S. companies subject to the reporting and disclosure requirements of the SEC.

### **Quarterly Operating and Financial Results** *Highlights*

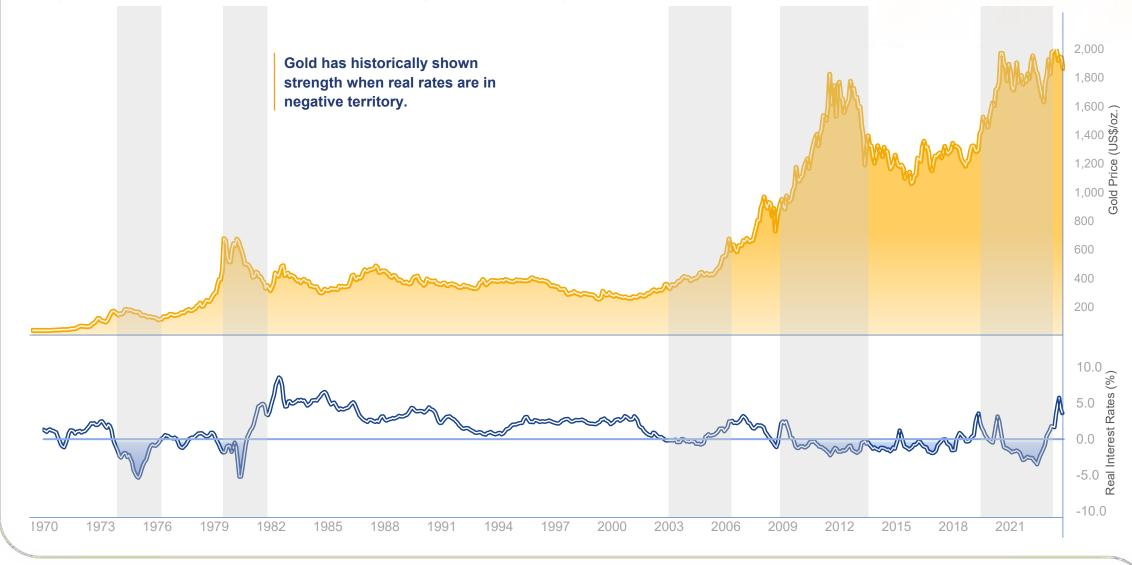
**Continued Growth Driven by Recent Acquisitions** 



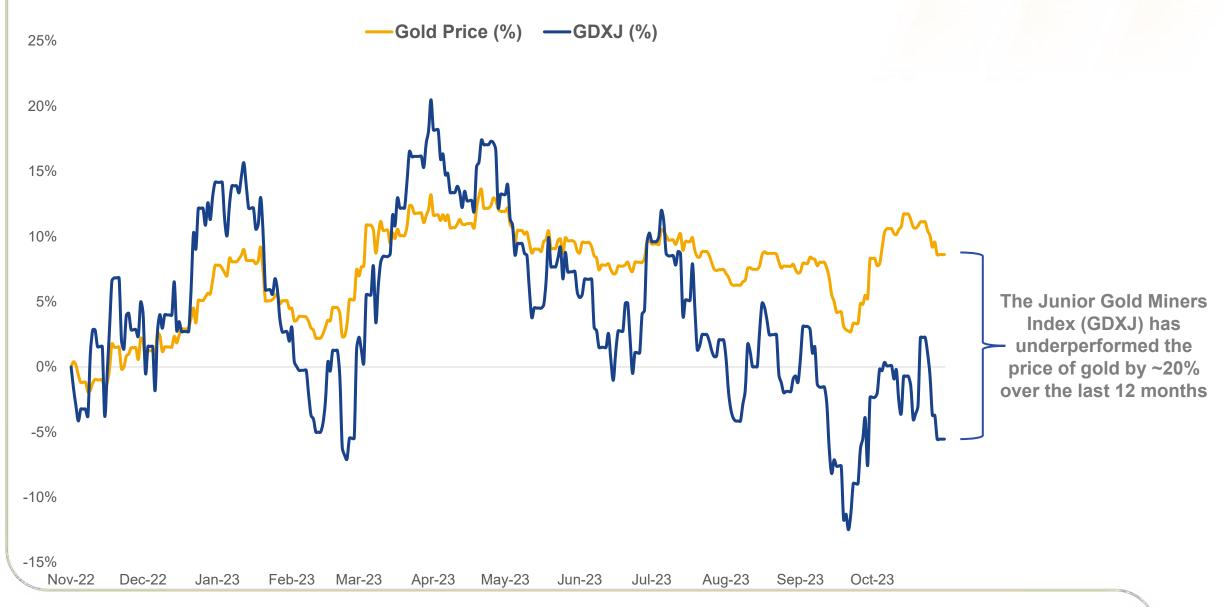
### **Gold Royalty Companies Protect Investors from Inflation**

Royalty companies are insulated from cost inflation

Rising inflation causes real rates to decline, driving up the price of gold and proceeds from royalties



### **Disconnect between Gold Price and Gold Equities Performance**



## **Gold Royalty Value Proposition**

Creating Value through a Track Record of Accretive Acquisitions

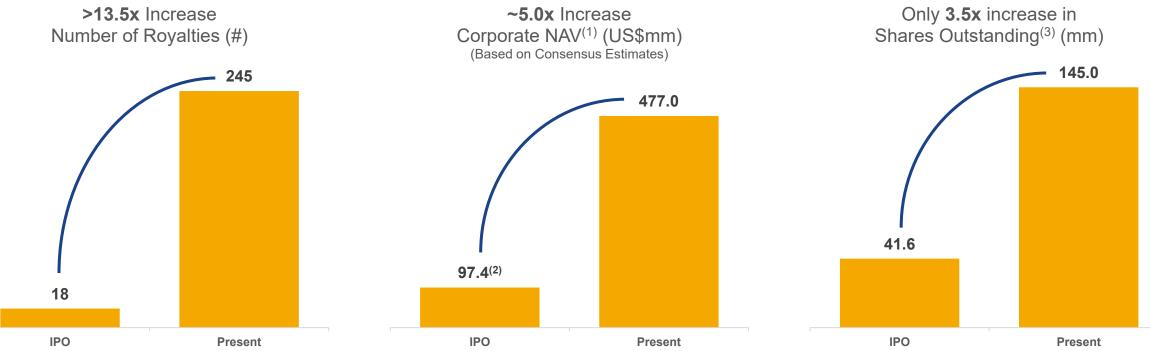
Gold Royalty has increased Net Asset Value per share by over 40% since the its IPO in March 2021. Current share price of GROY is less than 0.40x NAV<sup>(1)</sup>.



**0.40x P/NAV** based on analyst consensus estimates



**225% Upside** based on analyst consensus average price target



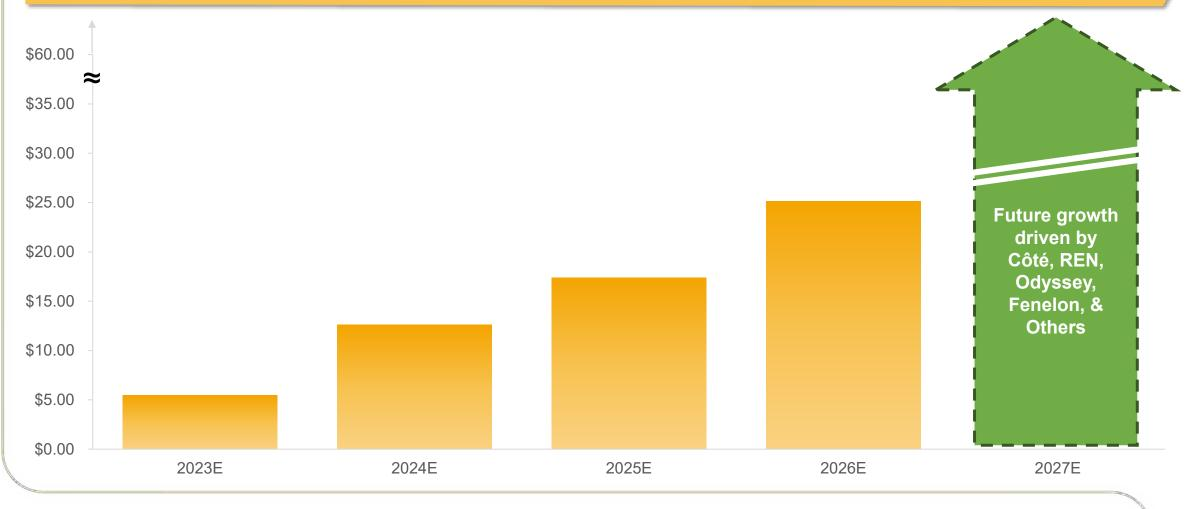
1) Based on analyst consensus estimates of NAV as of November 10, 2023 as published by S&P Capital IQ. Provided for informational purposes only and not intended as a valuation of the company's assets

goldroyalty.com / NYSE: GROY <sup>2</sup><sub>3</sub>

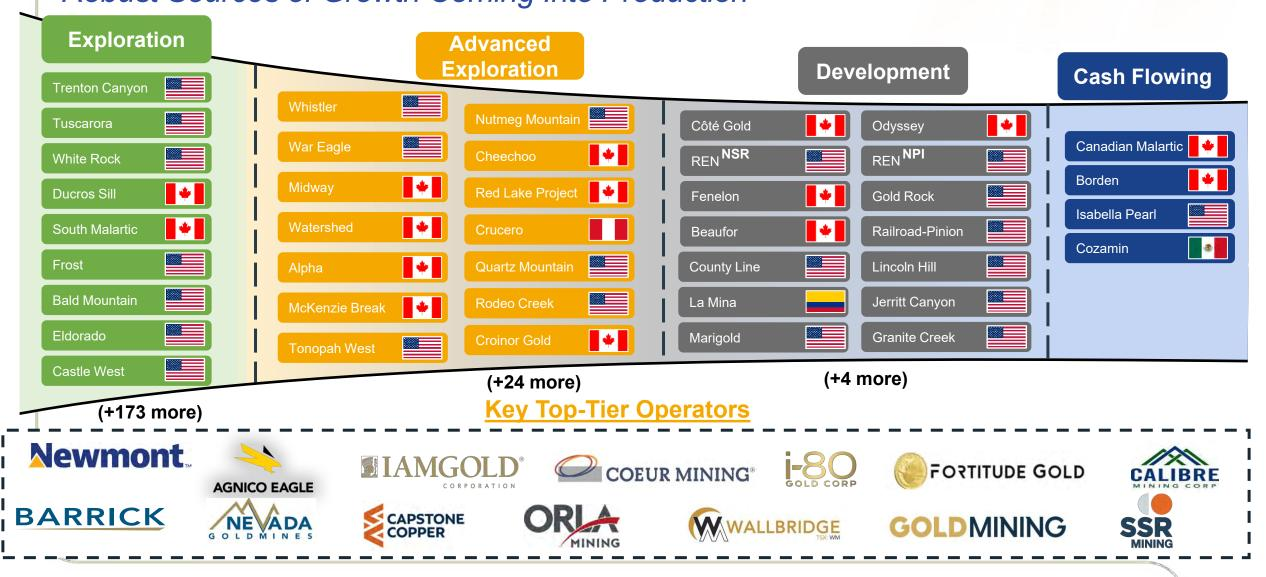
Based on most recently disclosed analyst consensus estimates of net asset value for assets held at the time of the IPO adjusted for cash balances and other corporate adjustments
 As per the Company's outstanding shares at the closing of the IPO and the most recently published financial statements, respectively.

### **Gold Royalty Moving Forward** Sector Leading Organic Revenue CAGR of ~66% (2023 - 2026)

Gold Royalty Revenue Profile and Growth Expected (US\$ mm)<sup>(1)</sup>



### **Gold Royalty Moving Forward** *Robust Sources of Growth Coming Into Production*



1) Refer to www.goldroyalty.com/portfolio/overview/ for asset classification definitions

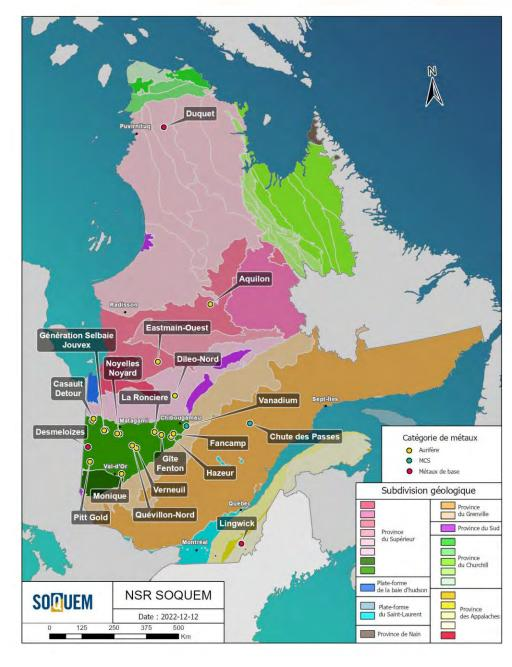
### Recent Acquisition: SOQUEM Portfolio Large Prospective Portfolio

#### Portfolio Acquisition Summary

Portfolio Overview	

- Portfolio of royalties held by SOQUEM, a subsidiary of Investissement Quebec, covering ~65,000 hectares.
- Quality operating partners including IAMGOLD, Agnico Eagle, Osisko Mining, Probe and others.
- Total potential buyback and milestone payments of C\$18.2M associated with the portfolio.

Commodities	Primarily Gold, some base and diversified assets
Asset Stage	Early Exploration – Advanced Exploration
Consideration	C\$1.0 million in GROY Shares, SOQUEM entitled to 50% of buyback proceeds



### **Portfolio Updates** *Key Assets Advancing on Budget and Schedule*

### **Odyssey Mine**



Updated 2023 mine plan outlines production ramping up at East Malartic and Odyssey North in 2028-2030. Internal Zones represent near term upside.

### Côté Gold Project

Construction is ~92% complete, on track for first production in early 2024. Targeting 5 million tonne stockpile by end of 2023.



### **Ren Project**

Ren highlighted as a key driver of growth for the Carlin Complex. Advanced Mining Studies are underway.



### **Fenelon Gold Project**



2023 PEA outlined a 12.3 mine life with average annual production of 212,000 ounces.

### **Cozamin Mine**

Recent acquisition of a producing coppersilver royalty provides immediate cash flow. Updated resource estimate expected in 2024.



**Granite Creek Mine Project** 

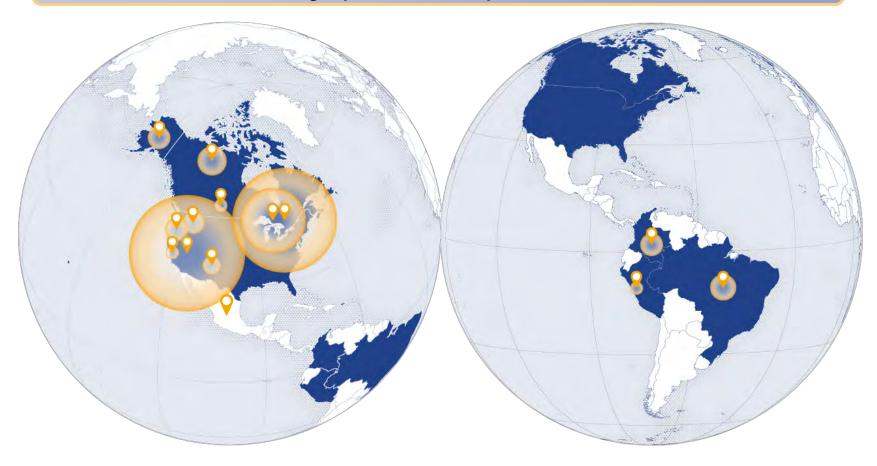
Underground mining continues to ramp-up. South Pacific Zone expected to be the mine's main horizon in 2024.



# **Free Exploration Upside Exposure**

Gold Royalty's portfolio of 245 royalties is anchored in the best mining jurisdictions in the world, on high-quality assets, with the best operating partners in the sector.

Over 700,000 meters of drilling in 2022 on underlying properties and over 600,000 meters of drilling expected to be completed in 2023<sup>(1)</sup>



#### Canada

Quebec	94
Ontario	31
Northwest Territories	5
Saskatchewan	1


#### U.S.

Nevada	38
Idaho	4
Oregon	4
Alaska	3
New Mexico	2
California	2
Montana	1

Brazil	
Colombia	
Peru	
Mexico	

# **Our Commitment to Sustainability**

Gold Royalty is committed to the highest standards of sustainability, partnering with operators who are leaders in Environmental, Social and Governance (ESG) practices.



### Our ESG goals:



Measure and reduce our GHG emissions, including our financed emissions





Ensure Board oversight of our ESG performance

### Best Practice Disclosure -Inaugural Sustainability Report and Asset Handbook



### **Gold Royalty Corp.** *Investment Highlights*



### **A Better Way to Invest in Gold**

- Precious metals focused
- Insulated from operating and capital cost inflation
- Diversified asset exposure
- Free exposure to exploration investment



### **//** Quality Portfolio with Tier 1 Royalties in North America

- Diverse portfolio of over 245 royalties anchored in the best mining jurisdictions in the world
- · Cornerstone royalties on tier 1, long life assets operated by premier mining companies in the industry
- Multiple assets entering or ramping up production in the near term
- Significant exploration investment across the portfolio



### **III** Experienced Management Team & Board

- Over 400 years of collective experience
- Operating background gives a clear-eyed view of the underlying risks in our investments
- Breadth of experience across finance, operations, engineering, geology, and capital markets



# GoldRoyalty///

# Q&A

Contact Info: Email: info@goldroyalty.com TF: +1 (833) 396-3066 1030 West Georgia Street, Suite 1830, Vancouver, British Columbia, V6E 2Y3 Canada

# GoldRoyalty///

# Appendix

- Gold Royalty at a Glance
- Management & Board
- Key Asset Overview

# **Gold Royalty at a Glance**

Key Shareholders and Increased Research Coverage

### Capital Markets Overview<sup>(1)</sup>

#### Share Structure<sup>(2)</sup>

Issued & Outstanding	145.0 M
Warrants	10.9 M
Options & RSUs	8.5 M
Fully Diluted	164.5 M

#### Market Data<sup>(1)</sup>

Share Price	\$1.30/sh
Avg Daily Trading Value (3-month Avg.)	\$0.56 M
Market Cap.	\$188.5 M
Fully Diluted Market Cap.	\$213.9 M
Cash & Marketable Securities <sup>(2)</sup>	\$3.8 M
Credit Facility (\$17.5M drawn) <sup>(3)</sup>	\$35.0 M

3)

#### Significant Shareholders<sup>(1)</sup> GoldMining Inc. (15%) Nevada Gold Mines (7%) GDXJ VanEck ETF (4%) **Board & Management (4%) Commodity Capital (1%) BMO Asset Management (2%) CDPQ** (1%) **Analyst Coverage** LATITAL AND MARATTE **Kerry Smith Rene Cartier** BMO A HAY WOOD RAYMOND AURENTIAN **Jacques Wortman Brian MacArthur** BANK JAMES NATIONAL $\times$ HC **Heiko Ihle** Shane Nagle BANK HCWAINWRIGHT&CO Scotiabank. **Eric Winmill**

goldroyalty.com / NYSE: GROY <sup>1)</sup><sub>2)</sub>

As of November 10, 2023, source S&P Capital IQ

Per the Company's most recent quarterly financial statements ending September 30, 2023 Refer to Gold Royalty's Press Release dated Feb 13, 2023

### Leadership Team Balance of Technical and Capital Markets Experience



David Garofalo Chairman & CEO



**Samuel Mah** Vice President, Evaluations



**Peter Behncke** Manager, Corporate Development & Investor Relations



Andrew Gubbels Chief Financial Officer



**Jerry Baughman** Vice President, Nevada Select Royalty Inc.



Katherine Arblaster Vice President, Sustainability & ESG



John Griffith Chief Development Officer



Alastair Still Director of Technical Services



Edmund Borketey Director of Accounting

### **Board and Advisors** Balance of Technical and Capital Markets Experience



**David Garofalo** Chairman & CEO



Warren Gilman Director



Alan Hair Director



**Glenn Mullan** Director



Karri Howlett Director



Ken Robertson Director



**Angela Johnson** Director



lan Telfer Co-Chair of the Advisory Board

Amir Adnani Co-Chair of the Advisory Board



**Trey Wasser** 



**Tim Young** Advisor

Cornerstone Royalty on One of Canada's Largest Gold Mines

Royalty Overview	
Operator	AGNICO EAGLE
Location	Québec, Canada
Gold Royalty Interest	<b>3% NSR</b> over northern part of the Odyssey Project and other surrounding royalties
Commodities	Au
Asset Stage   Start Date	Development   2023 Q1
Expected Production	500-600 koz per year <sup>(1)</sup>
Life of Mine	Mine life to at least 2042 - based on approx. half of current resources <sup>(2)</sup>
Mineral Resources <sup>(2)</sup>	P&P: 3,206 (106.7 Mt @ 0.93 g/t) M&I: 6,165 koz (64.2 Mt @ 2.99g/t) Inferred: 9,364 koz (138.1 Mt @ 2.11 g/t)



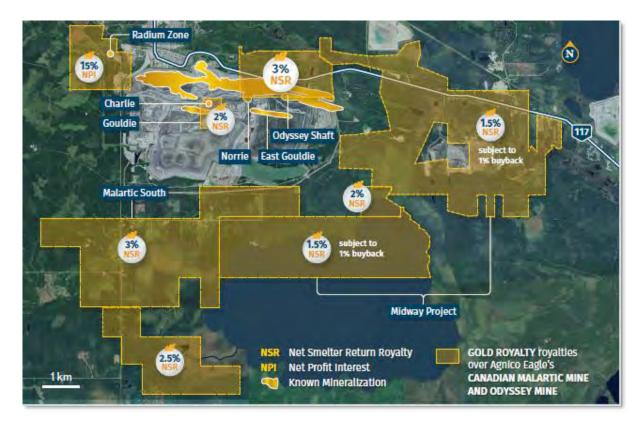


Increased Production & Significant Exploration

### **Coverage Summary**

3% NSR over the Odyssey North deposit, the majority of the East Malartic deposit, the Internal Zones, and a portion of the Norrie Zone.

1.5% NSR over the Midway project which lies to the east of Odyssey and just south of the Camflo Mine.







Development on Schedule and Continuing to Grow

### **Recent Updates**

#### **Development:**

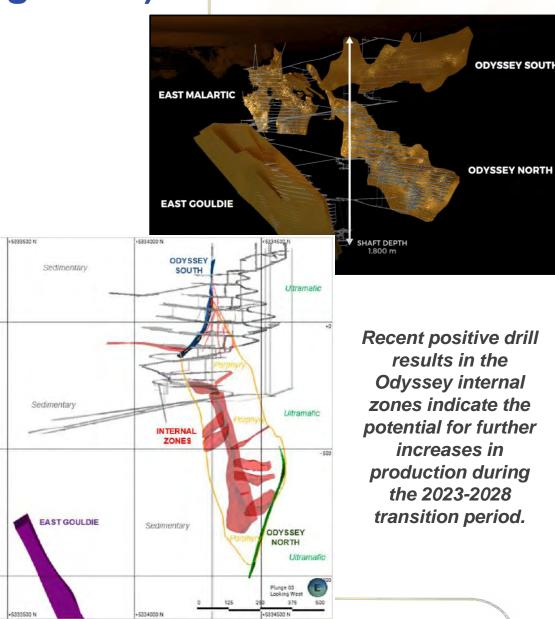
- First production blast at Odyssey South in March 2023
- · Development reached below Odyssey South ore body and first shaft access point.
- Ramp access reached the bottom of the Odyssey South deposit and the first shaft access point at level 54.
- · Construction and development activities remain on schedule.

### Exploration:

- Step-out drilling to the west of East Gouldie had strong results near the Norrie Zone near Gold Royalty's coverage.
- Step-out drilling to the east near Malartic Rand, Camflo, and Midway resulted in strong results near Gold Royalty's coverage over the Midway property.
- Infill drilling at South Odyssey improves confidence for increased resource conversion in mine plan.

### Agnico Eagle closed acquisition of Yamana's Canadian Assets (2023 Q1):

• Agnico Eagle acquired Yamana's 50% interest in Canadian Malartic and its other Canadian assets.



goldroyalty.com / NYSE: GROY

Canadian Malartic Complex Internal-Study

### **Internal-Study Update**

#### Odyssey and Internal Zones (3.0% NSR):

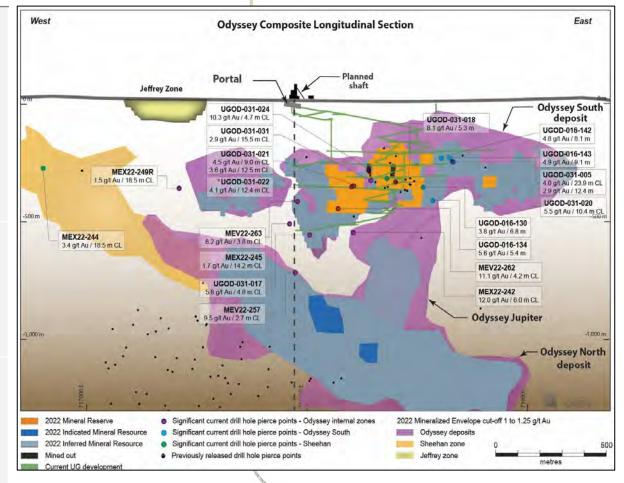
- Odyssey South production commenced in March 2023 with expected production of 50,000 ounces in 2023
- Infill drilling has provided strong exploration results for Odyssey South and Internal Zones with potential to further expand resource base
- Agnico Eagle highlights the potential for the Internal Zones to supplement the production plan during the transition period from 2023 to 2028
- Odyssey North expected to commence in 2028, ramping up to 3,500 tpd.

#### East Malartic (3.0% NSR):

- Expected capital expenditure of ~\$140M to access the East Malartic deep area
- Production expected to commence in 2030, ramping up to 3,200 tpd and currently planned until 2042, with potential to further extend the life of mine through higher resource inclusion

#### Midway (0.5% NSR):

- First-stage exploration program will outline potential emerging targets from the Canadian Malartic, Rand Malartic, Camflo and Midway properties
- Best emerging targets from the first-phase of exploration will be allocated 40,000m of additional drilling for 2023



# Odyssey (Canadian Malartic Underground) Odyssey South Expected to Enter Production in 2023

### Upcoming Developments<sup>(1)</sup>

2024	Odyssey South ramp-up to 3,400 tpd
2023-2028	<ul> <li>Potential for Internal Zones to supplement production profile</li> </ul>
2027H1	Initial Production from the Shaft
2028	Initial Production from Odyssey North
2030	<ul><li>Odyssey North ramp-up to 3,500tpd</li><li>Initial Production from East Malartic</li></ul>



# **Côté Gold Project**

*Tier 1 Generational Asset with Ongoing Development & Exploration Success* 

### Royalty Overview

Operator <sup>(1)</sup>	CORPORATION
Location	Ontario, Canada
Gold Royalty Interest	0.75% NSR over southern portion of the Mine
Commodities	Au
Asset Stage   Est. Start Date	Development   2024 Q1
Expected Production	First 6-year Average: 495 koz per year LOM Average: 365 koz per year
Life of Mine <sup>(2)</sup>	Mine life to at least 2041
Mineral Reserves & Resources <sup>(2)</sup>	P&P: 7.2 Moz (233.0 Mt @ 0.96 g/t) M&I: 10.2 Moz (365.5 Mt @ 0.87 g/t) Inferred: 3.8 Moz (189.6 Mt @ 0.63 g/t)



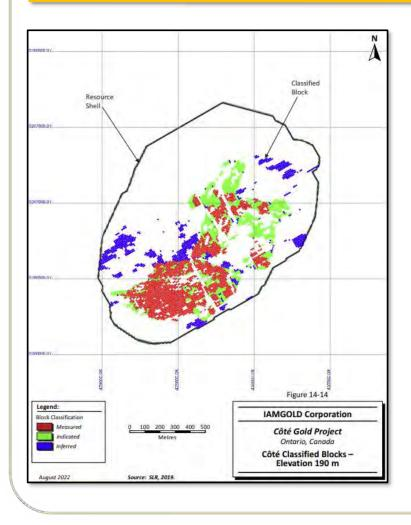


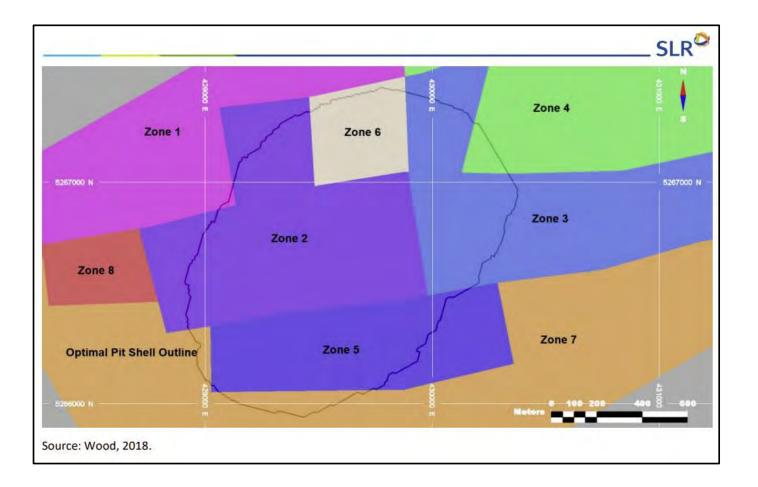
1)

2)

### **Côté Gold Project** Royalty Coverage over Current Mineralization

### Coverage Summary (Zones 5 & 7)





# **Côté Gold Project**

Fully Funded Advanced Construction Project

### Recent Updates<sup>(1)</sup>

#### **Development:**

- The Project is over 91% complete.
- Over 1,800 workers on site

#### **Next Steps:**

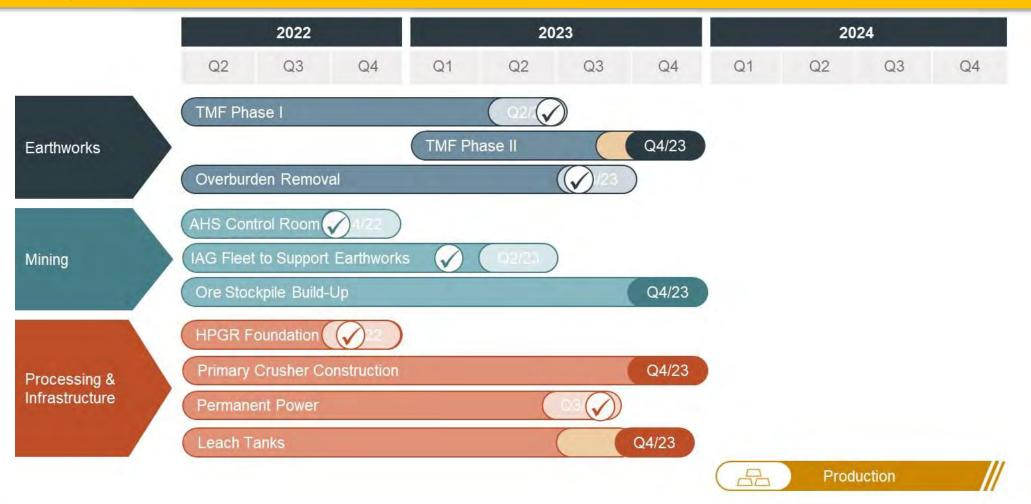
- Recent asset divestitures, ownership restructuring, term loan agreement and credit facility availability are expected to provide IAMGOLD with sufficient capital to fund the remaining capital requirements of Côté.
- Mining activities have built the current ore stockpile to 3.7 million tonnes of material, on track to the target build-up of 5.0 million tonnes by the end of the year.
- Côté Gold is expected to commence production in the first quarter of 2024.





### **Côté Gold Project** On-Track for First Gold Pour in 2024 Q1

**Development Timeline** 



# **REN Project**

### Northern Underground Extension of the Goldstrike Mine

### **Royalty Overview**

Operator <sup>(1)</sup>	SOLDMINES BARRICK Newmont
Location	Nevada, USA
Gold Royalty Interest	1.5% NSR and 3.5% NPI
Commodities	Au
Asset Stage	Development
Expected Production / Life of Mine	Barrick aiming to incorporate into the mine plan in the "short term"
Mineral Resources <sup>(2)</sup>	M&I: 60 koz (0.1 Mt @ 11.0 g/t) Inferred: 1,600 koz (7.4 Mt @ 6.6 g/t)

 Turquoise
 Twin Creeks

 South Arturo
 Goldstrike

 Winnemucce
 Carlin

 Phoenix /
 Gold Quarry

 Lone Tree
 Emigrant

 Over/McCoy JV
 Robertson

 Pipeline
 Fourmile

 Cortez Hills
 Fourmile

 Goldrush

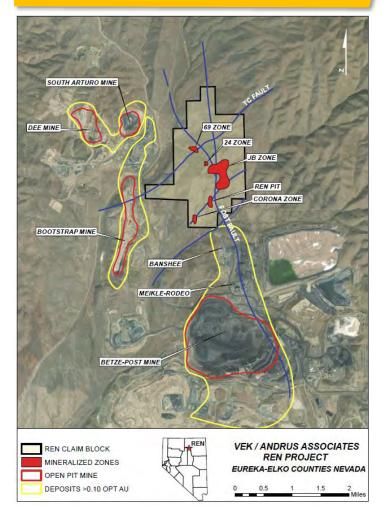


1)


2)

### **REN Project** *Full Coverage Over Key Areas of Mineralization*

### **Royalty Coverage Summary**



### **Goldstrike Mine Infrastructure**<sup>(1)</sup>





### **REN Project** *Resource Growth Expected in 2023*

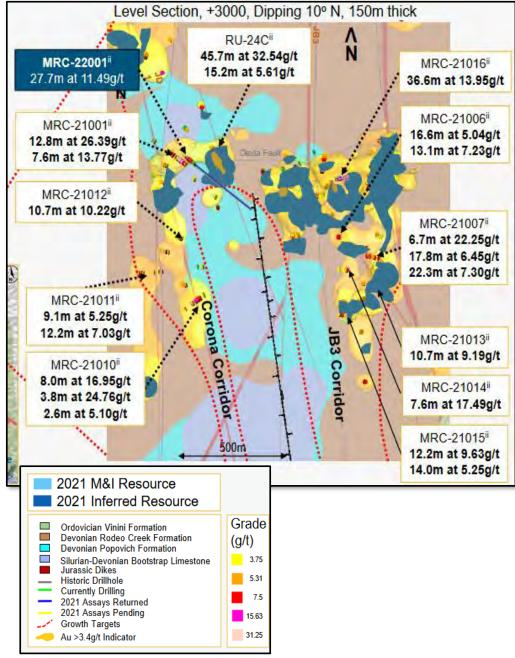
### **Recent Updates**

#### **Exploration:**

- Drilling continues to grow inferred resources in significantly sheared JB Zone.
- Growing confidence in the continuity of mineralization in the Corona Corridor.
- Results are expected to further expand the resource footprint.
- Remaining drilling this year will continue to focus on the exploration potential in the JB Zone and expand the western Corona Corridor.

### **Upcoming Developments**

2023	Continued Exploration and Mining Study Work
2026	Expected PFS and incorporation into 10-year mine plan
"Near Term"	Barrick expected to incorporate REN into the Carlin Complex Production Plan in the near term




### **Cozamin Copper-Silver Mine** Immediate Cashflow from a High-Quality Operation

### **Cozamin Overview**

Operator	CAPSTONE
Location	Zacatecas, Mexico
Gold Royalty Interest	<b>1% NSR</b> over the Calicanto and Vicochea claims
Commodities	Cu, Ag
Asset Stage   Start Date	Operating
Avg. Expected Production	20kt Cu,1.3 Moz Ag per year <sup>(1)</sup>
Life of Mine	Mine life to 2030 based on Reserves only
	P&P: 168 kt (10.2 Mt @ 1.65% Cu)
Mineral Resources <sup>(1)</sup>	M&I: 311 kt (19.7 Mt @ 1.58% Cu)
	Inferred: 88 kt (12.3 Mt @ 0.72% Cu)

1)



#### goldroyalty.com / NYSE: GROY

Based on the NI 43-101 Technical Report titled "NI 43-101 Technical Report on the Cozamin Mine, Zacatecas, Mexico" prepared for Capstone Copper Corp. with an effective date of January 1, 2023. A copy of this report is available under Capstone's profile on SEDAR+ at <u>www.sedarplus.ca</u>.



31

2) Mineral Resource inclusive of Mineral Reserves

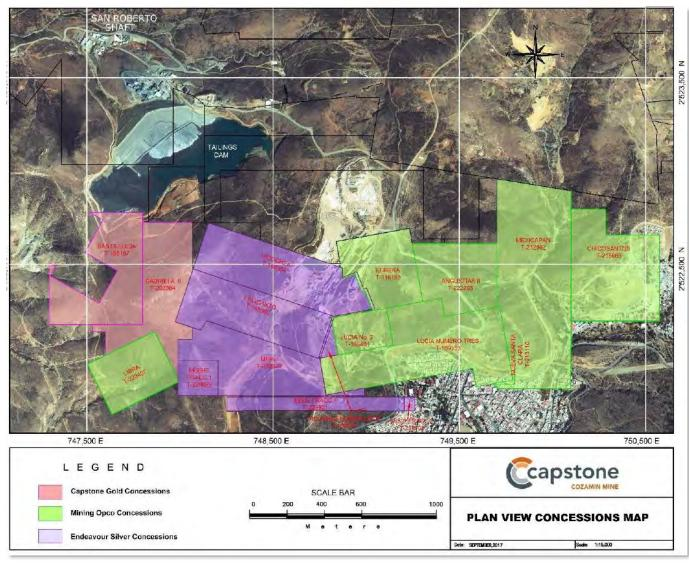
# **Cozamin Copper-Silver Mine**

1<sup>st</sup> Quartile Cash Cost Mine with a Track Record of Exploration Success

### **Technical Report Summary**<sup>1</sup>

Royalty Area	Endeavour Silver Concessions – Vicochea & Calicanto
Mining Method	Combination of longhole stoping & cut- and-fill
Expected Avg. Production	2023-2030: 20kt Cu ; 1.3Moz Ag 2023-2027: 24kt Cu ; 1.7Moz Ag
1 <sup>st</sup> Quartile Cash Costs	2023-2030: \$1.51/lb Cu 2023-2027: \$1.46/lb Cu
Resource Inclusion Upside	Only reserves scheduled in mine plan
Exploration	
Key Targets	Mineralization remains open along strike to the east and west, and down dip of the main vein systems: the Mala Noche Vein and the Mala Noche Footwall Zone
2023 Exploration Plan	Brownfield exploration to increase resource to reserve conversion

1)



goldroyalty.com / NYSE: GROY

Based on the NI 43-101 Technical Report titled "NI 43-101 Technical Report on the Cozamin Mine, Zacatecas, Mexico" prepared for Capstone Copper Corp. with an effective date of January 1, 2023. A copy of this report is available under Capstone's profile on SEDAR+ at <u>www.sedarplus.ca</u>.


### **Borden Mine** Increasing Coverage at Depth

### **Royalty Overview**

**Operator**<sup>(1)</sup>

# Newmont

Location	Ontario, Canada
Gold Royalty Interest	0.5% NSR over underground workings at Borden Lake
Commodities	Au
Asset Stage	Producing
Expected Production <sup>(1)</sup>	~100 koz per year
Life of Mine <sup>(2)</sup>	Mine life to at least 2027
	P&P: 950 koz (4.1 Mt @ 7.14 g/t)
Mineral Reserves & Resources <sup>(2)</sup>	M&I: 560 oz (3.0 Mt @ 5.77g/t)
	Inferred: 410 koz (2.3 Mt @ 5.49 g/t)



### **Borden Mine** Increasing Coverage at Depth

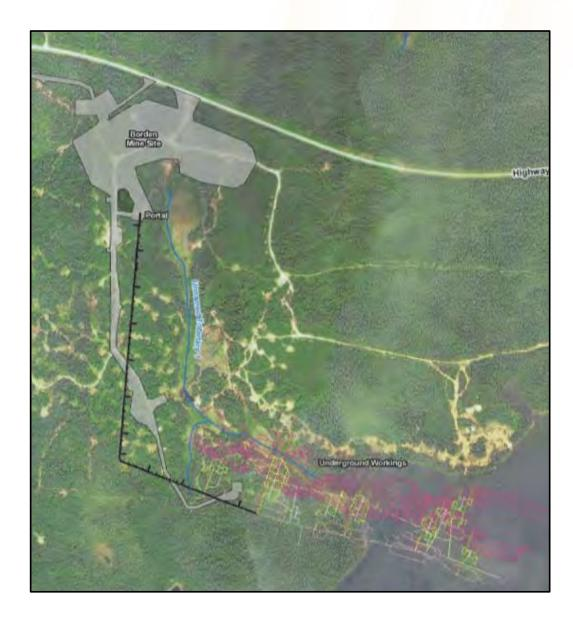
### **Recent Updates**

#### **Production:**

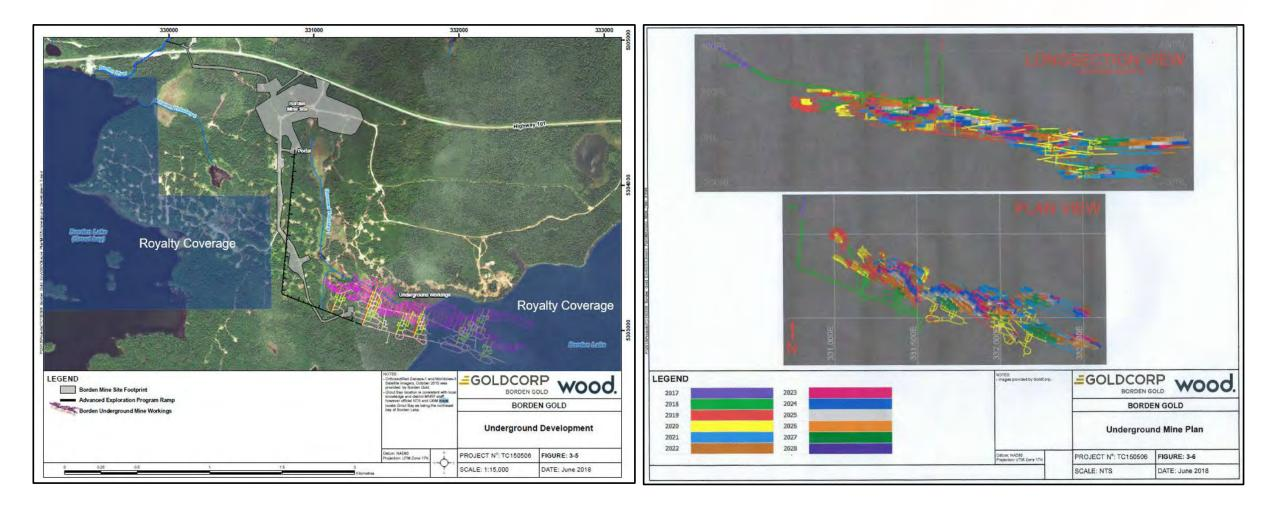
- Achieved commercial production in late 2019 projecting over 100,000 ounces of annual production.
- Ore from Borden is processed at Porcupine's mill near Timmins, Ontario, profitably extending operations at the Porcupine complex.
- Features state-of-the-art health and safety controls, digital mining technologies and processes, and low-carbon-energy vehicles.

### **Upcoming Developments**

**2027+** Potential mine life extension through exploration at Porcupine complex.

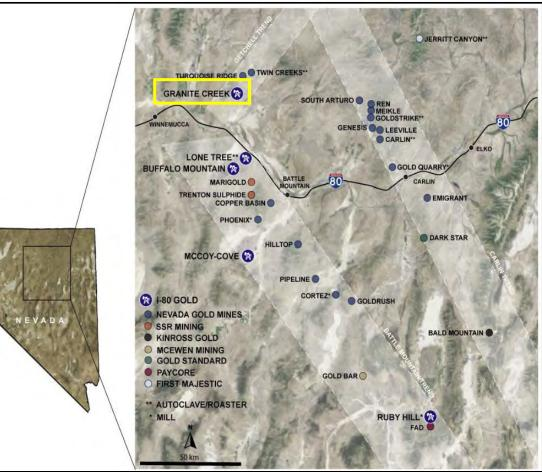


### **Borden Mine** Increasing Coverage at Depth



### **Granite Creek** *High-Grade Mine Ramping up Production*

Royalty Overview		
Operator	GOLD CORP	
Location	Nevada, USA	
Gold Royalty Interest	10.0% NPI <sup>(1)</sup>	
Commodities	Au	
Asset Stage   Start Date	Underground Producing, Open Pit in Development	
Life of Mine <sup>(2)</sup>	~10+ Years	
	Underground Mineral Resources M&I: 337 koz (1,008 kt @ 10.40 g/t)	
Mineral Resources <sup>(2)</sup>	Inferred: 319 koz (741 kt @ 13.41 g/t)	
	Open Pit Mineral Resources	
	M&I: 1,291 koz (28,306 kt @ 1.42 g/t)	
	Inferred: 62 koz (1,531 kt @ 1.26 g/t)	



# **Granite Creek**

### Updated Feasibility Study Expected in 2023

### **Recent Updates**

#### **Exploration:**

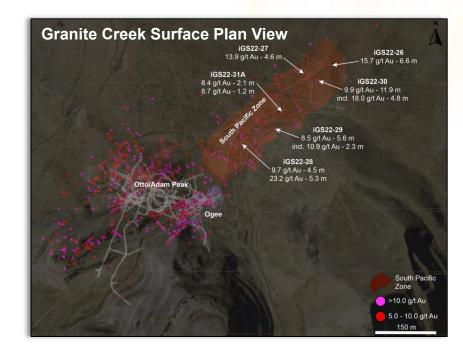
- 30,000-meter drill program in 2022 discovered the South Pacific Zone.
- "The continuity of high-grade mineralization makes the SPZ a priority for development and we look forward to continued expansion drilling in the new year."
   Tyler Hill, i-80 Gold Senior Geologist

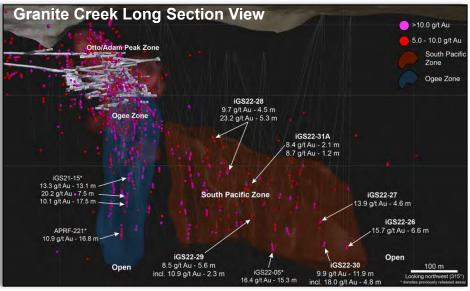
#### **Production:**

- Production ramp-up commenced in 2022 and is ramping up from 450 tpd to 1,000 tpd to target commercial production in 2023 Q4.
- Ore is currently being processed off site under a toll milling agreement.

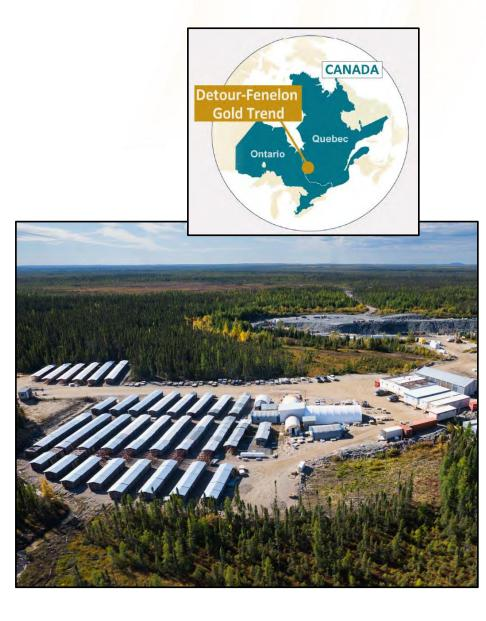
### **Upcoming Developments**

2023 Q3	Updated Feasibility Study for the Ogee Zone and initial resource and PEA for the South Pacific Zone
2023 Q4	Underground mining ramping up to 1,000 tpd (commercial production)
120 koz	Production threshold met on NPI





Royalty Overview	
Operator	WALLBRIDGE
Location	Québec, Canada
Gold Royalty Interest	2.0% NSR over the Fenelon Gold Project
Commodities	Au
Asset Stage	Advanced Exploration   PEA published in 2023 Q2
Expected Production	Annual average production: 212,000 ounces Au Peak production: 240,000 ounces Au
Life of Mine	12.3 years
Mineral Resources <sup>(1)</sup>	M&I: 2.37 Moz (21.66 Mt @ 3.40 g/t) Inferred: 1.72 Moz (18.46 Mt @ 2.89 g/t)



### Fenelon Gold Project Continued Exploration Success, Published PEA

## **Fenelon Gold Project**

### Continued Exploration Success, Published PEA

### **Recent Updates**

#### Preliminary Economic Assessment (PEA):

- Average annual gold production of 212,000 oz over 12.3 years.
- Average annual free cash flow of \$157 million over life of mine ("LOM").
- After-tax NPV of \$721 million at gold price of US\$1,750 After-Tax IRR of 18%
- After-tax NPV of \$1,070 million at gold price of US\$1,950, After-Tax IRR of 24%
- Initial capital expenditures of \$645 million.
- Sustaining capital expenditures of \$594 million.
- Total cash costs of US\$749/oz.
- All-in-sustaining costs of US\$924/oz.

#### Exploration:

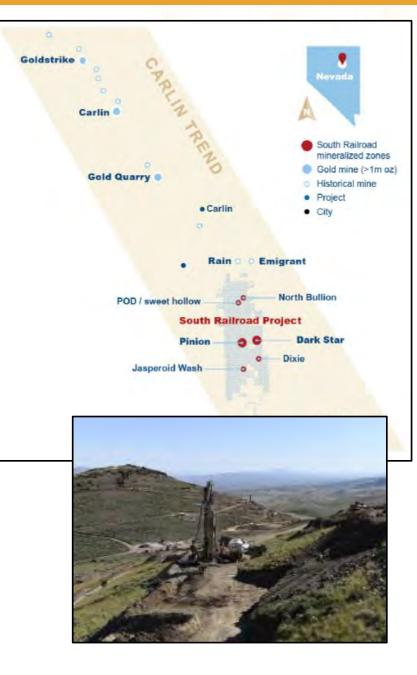
- Updated mineral resource released (2023 Q1):
  - 2.37 Moz indicated (84% increase in grade)
  - 1.72 Moz inferred (85% increase in grade)
- ~15,000 meters of diamond drilling expected in 2023 (large step-out).
- Focus on expansion of known mineralization and exploration.
- · Continued exploration success with new gold zones discovered.



# **Railroad-Pinion**

### Permitting and Resource Expansion Underway

Royalty Overview	
Operator	ORLA
Location	Nevada, USA
Gold Royalty Interest	0.44% NSR over Dark Star & Pinion areas
Commodities	Au, Ag
Asset Stage	Development
Expected Production <sup>(1)</sup>	~124 koz per year
Life of Mine	~8+ Years
Mineral Resources <sup>(2)</sup>	P&P: 1.6 Moz Au (0.77 g/t), 6.1 Moz Ag (2.93 g/t) M&I: 1.8 Moz Au (0.74 g/t), 7.1 Moz Ag (2.93 g/t) Inferred: 0.7 Moz Au (1.00 g/t), 0.09 Moz Ag (0.13 g/t)



1) Based on Orla Mining Corporate Presentation – March 2023.

2) Source: Orla Technical report titled "South Railroad Project Form 43-101F1 Technical Report Feasibility Study" with an effective date of February 23, 2022

# **Railroad-Pinion**

### Permitting and Resource Expansion Underway

### **Recent Updates**

#### Orla closed acquisition of Gold Standard Ventures (2022 Q3):

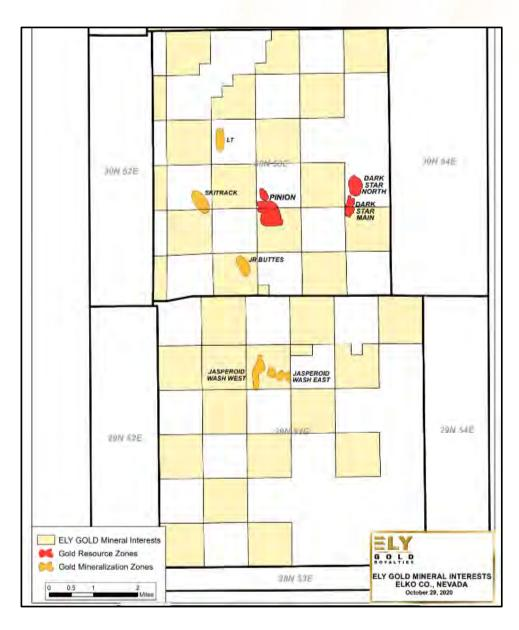
- Solidifies Orla's strategy to become a growth-orientated, low-cost, mid-tier gold producer.
- Began integrating South Railroad project into their production plans.

#### **Exploration:**

- Focus on upgrading and increasing oxide resources at satellite deposits.
- · Accelerated exploration program to define oxide resources.
- Significant results received from multiple satellite mineralized zones (Pinion, Jaseroid Wash).
- Drill testing multiple exploration targets (Dark Star, Pinion).
- Resource conversion and expansion in South Railroad areas (Dark Star, Pinion, Jasperoid Wash).

### **Upcoming Developments**

2025 Commence construction

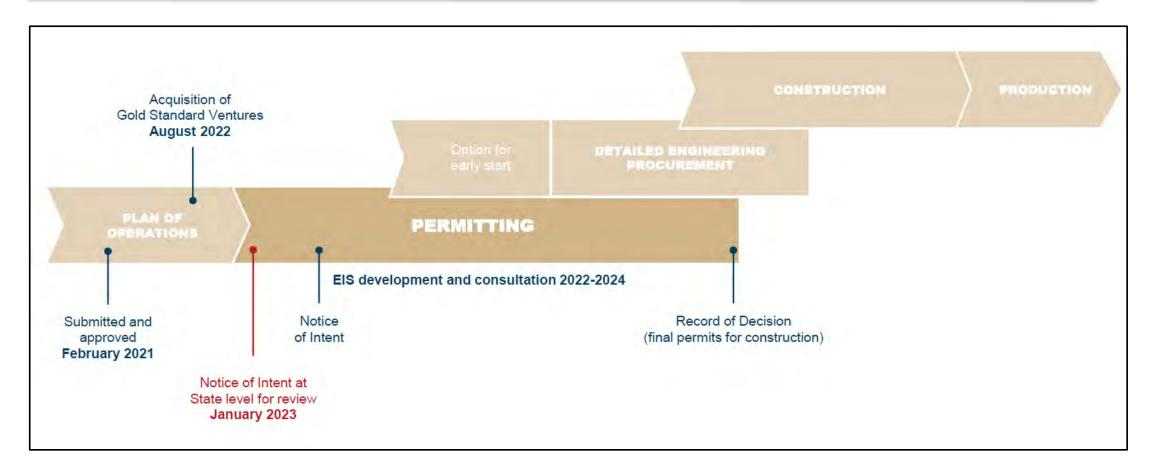


1) Based on Orla Mining Corporate Presentation – March 2023.

2) Image Source: Orla Mining Corporate Presentation - March 2023.

### **Railroad-Pinion** *EIS Development & Consultation 2022-2024*

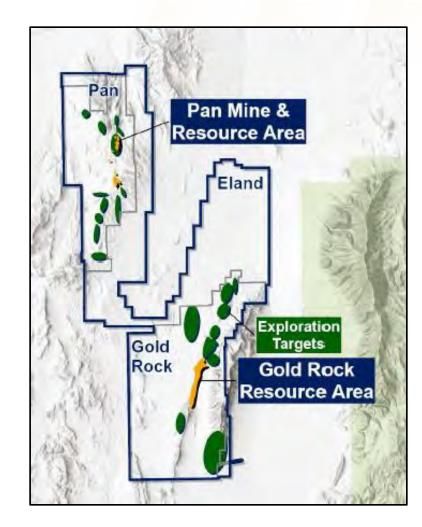
### **Development Timeline**



# **Gold Rock Project**

### Recent Discoveries with Technical Studies Underway

Royalty Overview	
Operator	
Location	Nevada, USA
Gold Royalty Interest	0.50% NSR
Commodities	Au
Asset Stage	Development   Feasibility expected in 2024
Drilling	35,000 meters in 2023
Mineral Resources <sup>(1)</sup>	M&I: 0.40 Moz (19.0 Mt @ 0.66 g/t) Inferred: 0.08 Moz (2.70 Mt @ 0.97 g/t)



#### goldroyalty.com / NYSE: GROY

 Source: Technical Report titled "Technical Report on the Preliminary Economic Assessment of the Gold Rock Project, White Pine County, Nevada, USA" with an effective date of March 31, 2020.

2) Image Source: Calibre Mining Corporate Presentation – February 2023.

# **Gold Rock Project**

### Recent Discoveries with Technical Studies Underway

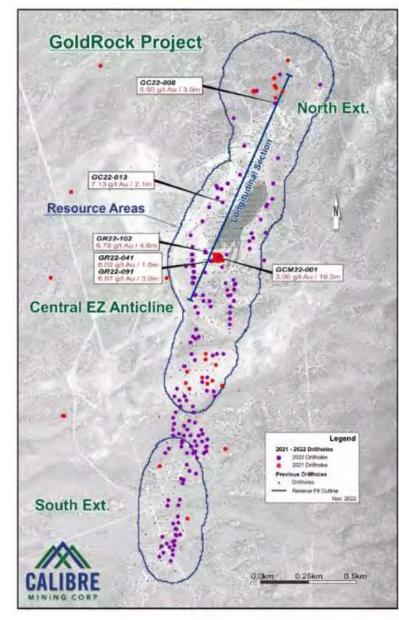
#### **Recent Updates**

#### **Exploration:**

- Discovery of Carlin-type high-grade sulphide mineralization at depth (2022 Q4):
  - 5.5 g/t Au over 3.0m; 7.1 g/t Au over 2.1m
  - 6.6 g/t Au over 5.8m; 4.1 g/t Au over 8.1m
  - 6.7 g/t Au over 3.0; 6.8 g/t over 4.6m
- Existing federal permits allow for sulphide treatment, providing opportunity to process potentially higher-grade material found at depth.
- · Shifting focus beyond near surface oxide deposits.
- · Technical and exploration studies underway.
- Location on Battle Mountain–Eureka gold trend supports Gold Rock as a viable target for deeper, higher-grade mineralization seen in other prolific deposits to the north.

### **Upcoming Developments**

2024 Release of Feasibility Study and construction decision

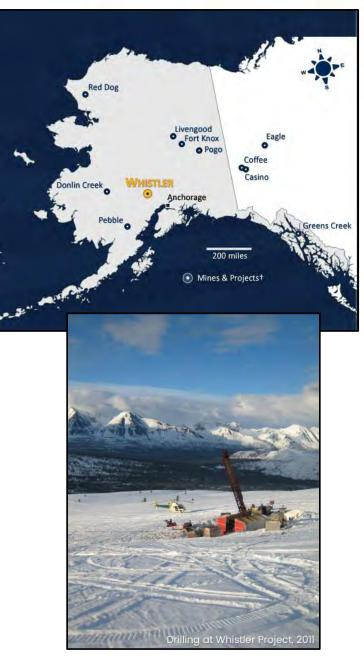


# **Whistler Gold Project**

### Emerging Gold & Copper District with Exploration Upside

### **Royalty Overview**

Operator	U.S. <b>* GOLDMINING</b>
Location	Alaska, USA
Gold Royalty Interest	1% NSR + Option <sup>(1)</sup> to acquire an additional 0.75% NSR
Commodities	Au, Ag, Cu
Asset Stage	Advanced Exploration   PEA expected in late 2024
Mineral Reserves & Resources <sup>(2)</sup>	Indicated: 2.99 Moz (118.2 Mt @ 0.79 g/t) Inferred: 6.45 Moz (317.0 Mt @ 0.63 g/t)



1)

2)

3)

# Whistler Gold Project

Fully Permitted for Exploration

### **Recent Updates**

#### Financing:

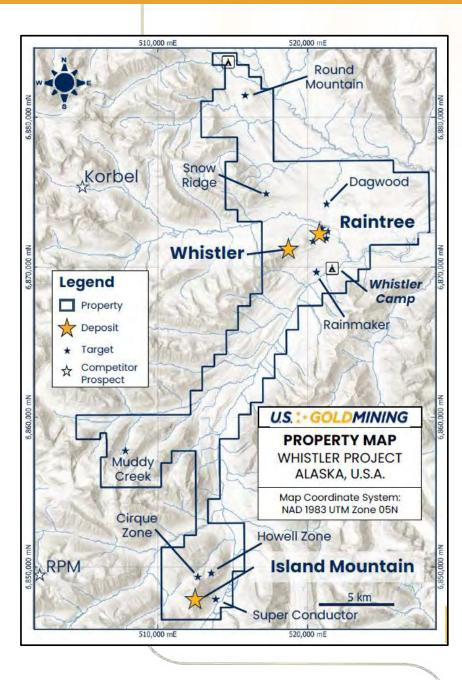
- Successfully closed IPO for total proceeds of \$20 million (2023 Q2).
- Use of funds to fund exploration and development activities at Whistler.

#### Exploration:

- Focus to upgrade MRE classification (covert resource from inferred to indicated).
- · Advance geological models to improve resource model quality.
- Wingspan exploration potential to existing deposits (expand existing resources).
- Target Whistler "corridor" satellite resources through delineation of known porphyry centers and testing of additional porphyry targets for new discoveries.
- Explore Whistler property for additional porphyry, intrusion-related and/or epithermal mineralization.

### **Upcoming Developments**

2023	Exploration Program to upgrade and grow existing resource
2024	Release of Preliminary Economic Assessment





# GoldRoyalty///

# **Contact Us**

Email: info@goldroyalty.com TF: +1 (833) 396-3066 1188 West Georgia Street, Suite 1830, Vancouver, British Columbia, V6E 4A2 Canada